Starting Serial No. 1001

PARTS LIST MANUAL

Model SK - 10



Gasoline Powered Concrete/Asphalt Saw Part No. 35300



READ AND UNDERSTAND THE OPERATORS INSTRUCTION MANUAL THOROUGHLY BEFORE ATTEMPTING TO OPERATE THIS EQUIPMENT. Death or serious injury could occur if this machine is used improperly.



SAFETY **MESSAGES**



The safety instructions are proceeded by a graphic alert message of DANGER, WARNING, or CAUTION.



Indicates an imminent hazard which, if not avoided, will result in death or serious injury.



Indicates an imminent hazard which, if not avoided, can result in death or serious injury.



Indicates hazards which, if not avoided, could result in serious injury and or damage to the equipment.

GASOLINE

Powered Equipment







· Do not operate gasoline powered equipment without adequate ventilation. Carbon monoxide is an invisible, odorless gas that can kill.

ELECTRICAL

Powered Equipment





 ELECTRICAL HAZARD - Be sure equipment is properly grounded. Failure to comply could kill or result in serious injury.



The engine exhaust from this product contains chemicals known to the State of California to cause cancer, birth defects or other reproductive harm.

GENERAL INSTRUCTIONS -



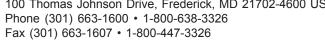


- You must read and understand the operators instruction manual and all other manuals associated with this machine. For your safety and the safety of others around you, it is extremely important to fully understand how to operate this machine in the way it was intended. Different model machines or older/newer versions of the same model may have different parts and controls that you need to understand. If instructions are not readable or available DO NOT USE this machine and contact the factory for a replacement Manual.
- You must be able to physically handle the bulk weight and power of this machine. If not properly controlled this machine can cause death or serious injury.
- · Do not operate this machine in an impaired mental state. You must be able to exercise good judgement and reactions to maintain a safe working environment.
- This is a "one person" machine which means only one operator can be operating the machine at any one time. For the safety of others, maintain a safe operating distance to other personnel. Your work area should be defined and appropriately marked so bystanders and coworkers do not stand or walk near this machine and end up seriously injured by flying debris or exposing them to harmful noise or dust.
- This equipment is for Commercial use. Although this is a "one person" machine your work team should understand how to shut this machine off and quickly get medical help if an accident strikes the operator.
- Keep all guards in place during operation. The guards are to provide protection from inadvertent contact with dangerous moving parts, pinch points, or hot surfaces.
- · Wear appropriate Personal Protective Equipment (PPE) including safety glasses, safety boots, work gloves, respiratory protection,

- hearing protection, and head protection. Do not wear loose clothing that can get tangled in moving parts. Failure to do so could result in dismemberment or death. Wear an approved respirator when removing hazardous materials or when grinding/cutting dry materials. Some dust particles such as concrete dust can contain silicate particles which can cause silicosis (a very serious lung disease). Contact NIOSH or OSHA for further details. When wet grinding/ cutting, avoid contact with the concrete/asphalt slurry which can cause serious skin irritations.
- You must maintain this machine per the maintenance schedule in the operator manual. Remember before adjusting, servicing, or fueling this machine, disconnect the source of power to the machine by disconnecting the spark plug (Gas models), or by unplugging the electrical power cord (electric models) or air hose (Pneumatic models) AT THE MACHINE so you can assure yourself it remains unplugged while you are working on it. Do not modify this machine. Use only genuine EDCO parts and accessories. Repairs and service should be performed by approved EDCO dealers or authorized technicians.
- You should look carefully around the area before you begin work so you can identify potential hazards such as deck inserts, pipes, columns, openings, electrical cords or outlets, or any other objects protruding from the slab surface.
- This machine has no brain so you must use your own. There is no substitute for safety. The safety decals on the machine are to serve as a reminder for information you must already know before you begin using this machine. Take a moment to reread the safety decals each time you use the machine. If your machine is missing any decals, contact the factory for a replacement (EDCO 1-800-638-3326).

100 Thomas Johnson Drive, Frederick, MD 21702-4600 USA

Website: www.edcoinc.com • Email: sales@edcoinc.com





Page 2

PARTS LIST MANUAL EDCO MODEL SK-10

Section Page I	Page Number		
Safety Messages and General Instructions. How To Order Repair Parts. Illustration 1: Frame Assembly Grouping. Parts Listing: Frame Assembly Grouping. Illustration 2: Arbor & Blade Guard Grouping. Parts Listing: Arbor & Blade Guard Grouping Illustration 3: Engine & Belt Cover grouping Parts Listing: Engine & Belt Cover Grouping. Notes. Notes. Warranty	3 4 5 6 7 8		

HOW TO	ODDED	DEDI	ACEMENT	DADTS
HUW IU	URDER	REPL	ACEMENT	PARIS

To insure product safety and reliability, always

use genuine EDCO replacement parts when making repairs to the equipment.
☐ When calling for parts, specify the MODEL and SERIAL NUMBER of the machine which can be found on the NAME PLATE. Keep that information in
the space provided. In addition to this information,

☐ Please note: Due to improvements and changes in the equipment, the illustrations shown may be different than the actual machine.

give part number, description and quantity as listed

on the parts list to your parts representative.

FILL IN INFORMATION BELOW

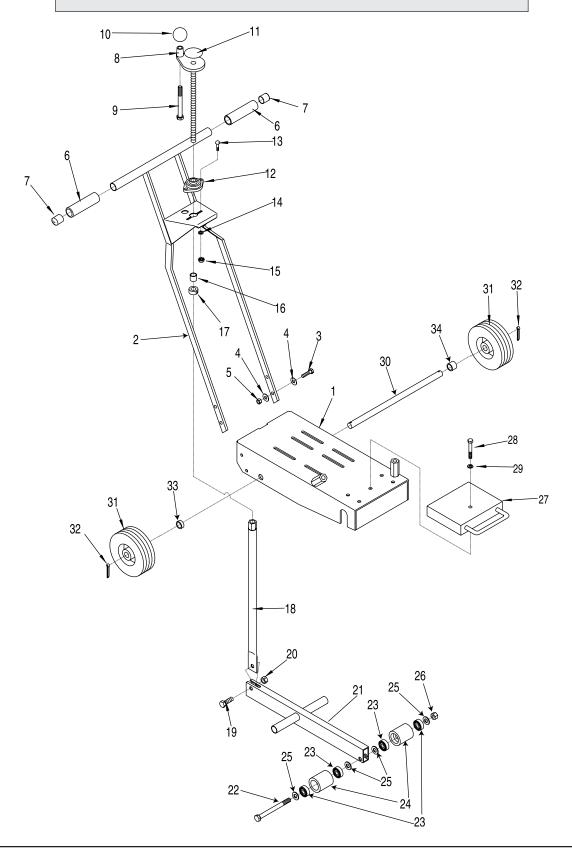
Date of Purchase	
Name of Machine	
Model #	· · · · · · · · · · · · · · · · · · ·
Serial #	
Belt Size(s)	

Toll Free: 1-800-638-3326 FAX: 1-800-447-3326 email: sales@edcoinc.com

www.edcoinc.com



ILLUSTRATION 1:FRAME ASSEMBLY GROUPING



100 Thomas Johnson Drive, Frederick, MD 21702-4600 USA Phone (301) 663-1600 • 1-800-638-3326

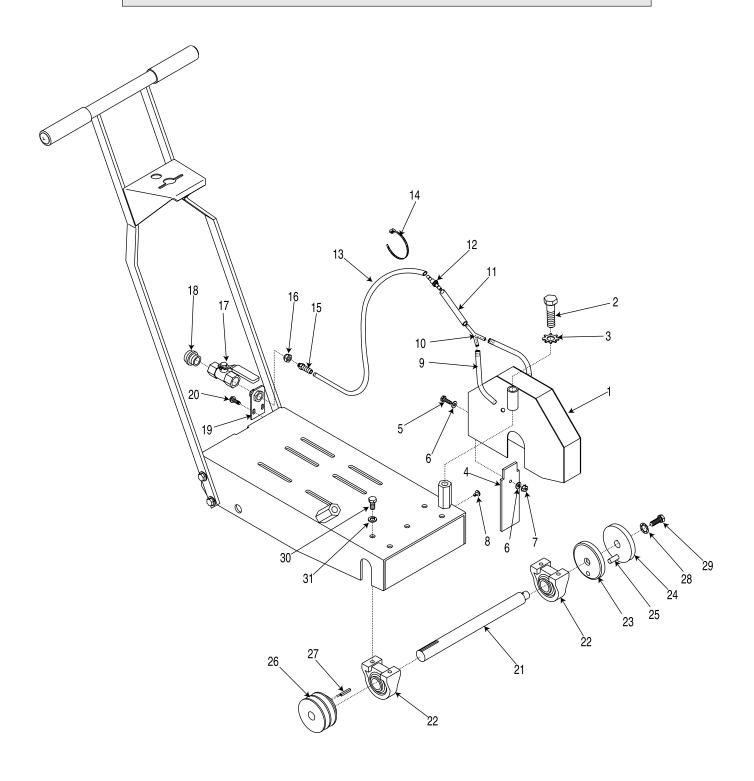
Fax (301) 663-1607 • 1-800-447-3326



PARTS LISTING - ILLUSTRATION 1: FRAME ASSEMBLY GROUPING			
ITEM#	PART#	DESCRIPTION	QTY.
1	52101	MAIN FRAME	1
2	52102	HANDLE BAR	1
3	10021	SCREW, CAP 3/8-24 x 1	4
4	10025	WASHER, FLAT 3/8	8
5	10004	NUT, LOCK 3/8-24	4
6	61067	GRIP, FOAM 7/8" ID x 5" L	2
7	C10598	PLUG, CAP 1"	2
8	80008	HANDWHEEL, SMALL w/ 5/8-11 x 12" ROD	1
9	10386	SCREW, CAP 1/2-13 x 4-1/2	1
10	10104	KNOB, BALL 1-7/8" DIA. w/ 1/2-13 THD.	1
11	80007	DECAL, CUT CONTROL- UP/DOWN (SM.RND.)	1
12	80009	BEARING, BALL 5/8" 2 HOLE FLANGE	1
13	10412	BOLT, CARRIAGE 1/4-20 x 1	2
14	10602	WASHER, FLAT 1/4	2
15	10861	NUT, KEPS 1/4-20	2
16	55010	SPACER, HANDWHEEL 5/8" I.D. x 3/4" L	1
17	10096	COLLAR, LOCKING 5/8" ID	1
18	52106	LINKAGE, LOWER CONTROL	1
19	10308	SCREW, CAP 1/2-20 x 1-1/2	1
20	10072	NUT, LOCK 1/2-20	1
21	52104	FORK	1
22	64071	SCREW, CAP 1/2-13 x 5-1/2	1
23	3659	BEARING, RADIAL BALL 1/2 x 1-3/8 x 7/16	4
24	52111	WHEEL, POLY 2" DIA. x 2-5/16	2
25	10312	WASHER, FLAT 1/2	4
26	10407	NUT, LOCK 1/2-13	1
27	52112	WEIGHT BLOCK	1
28	10410	BOLT, TAP 3/8-16 x 2-1/2	1
29	10811	WASHER, LOCK 3/8	1
30	52105	AXLE SHAFT, REAR	1
31	80028	WHEEL 6 x 2 x 3/4" BRG.	2
32	10306	PIN, COTTER 3/16 x 1-1/4	2
33	52107	SPACER, REAR WHEEL, RIGHT 3/8	1
34	52108	SPACER, REAR WHEEL, LEFT 3/4	1



ILLUSTRATION 2: ARBOR & BLADE GUARD GROUPING





Fax (301) 663-1607 • 1-800-447-3326



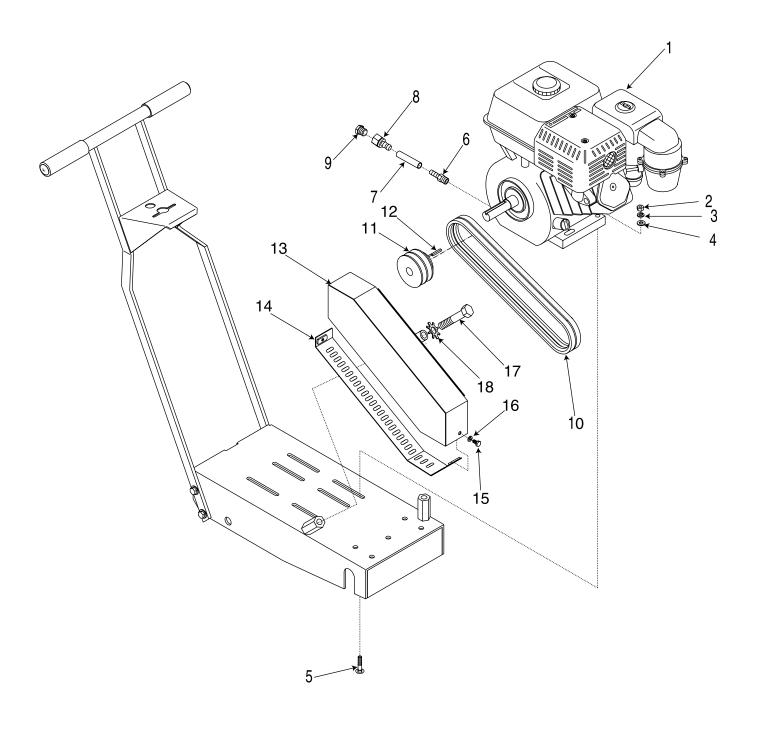
PARTS LISTING - ILLUSTRATION 2: ARBOR AND BLADE GUARD GROUPING			
ITEM#	PART#	DESCRIPTION	QTY.
1	52103	GUARD, BLADE 10"	1
2	10326	SCREW, CAP 5/8-11 x 3	1
3	10457	WASHER, LOCK, EXT. TOOTH 5/8	1
4	52117	FLAP, SPLASH 2 x 6	1
5	10018	SCREW, CAP 1/4-20 x 3/4	1
6	10602	WASHER, FLAT 1/4	2
7	10861	NUT, KEPS 1/4-20	1
8	42127	RIVET, NYLON PUSH-IN PANEL	2
9	52118	HOSE 1/4" ID x 5-1/2"L	2
10	99323	BARBED FITTING, "Y" 1/4 HOSE	1
11	52119	HOSE 1/4" ID x 3"L	1
12	42134	COUPLING, QUICK-DISCONNECT 1/4	1
13	52120	HOSE 1/4" ID x 9"L	1
14	10982	TIE, CABLE, BLACK NYLON 11-1/4"	1
15	10708	BARB, 1/4 HOSE x 1/8 MPT (BRASS)	1
16	10718	BUSHING, HEX 1/4 x 1/8 NPT (BRASS)	1
17	10711	VALVE, BALL 1/2 FPT	1
18	80021	CONN., SWIVEL FEM. 3/4 HOSE x 1/2 MPT	1
19	72061	BRACKET, WATER VALVE	1
20	10846	SCREW, SELF-TAP HEX WASHER, 1/4-20 x 1/2	2
21	52113	ARBOR SHAFT 1" DIA. x 12-1/4	1
22	50222	BEARING, BALL 1" TAP PILLOW BLOCK	2
23	52114	ARBOR BACKING PLATE 3-1/4	1
24	52115	ARBOR BLADE CAP 3-1/4	1
25	10178	PIN, DOWEL 3/8 x 1	1
26	10109	SHEAVE 3"OD x 2Gr. A x 1" BORE	1
27	40317	KEY 1/4 SQ. x 1-5/8L	1
28	10453	WASHER, LOCK INT. TOOTH 3/8	1
29	10021	SCREW, CAP 3/8-24 x 1	1
30	10907	SCREW, CAP 3/8-16 x 3/4	4
31	10811	WASHER, LOCK 3/8	4

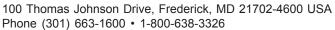


©2002

Printed in USA

ILLUSTRATION 3: ENGINE & BELT COVER GROUPING





Fax (301) 663-1607 • 1-800-447-3326



PART	PARTS LISTING - ILLUSTRATION 3 : ENGINE & BELT COVER GROUPING			
ITEM#	PART#	DESCRIPTION	QTY.	
1	40387	ENGINE, HONDA 505HP GX160	1	
2	10054	NUT 5/16-18	4	
3	10801	WASHER, LOCK 5/16	4	
4	10213	WASHER, FLAT 5/16	4	
5	10817	BOLT, CARRIAGE 5/16-18 x 1-1/2	4	
6	11541	BARB, PUSH-ON 3/8 HOSE x 10mm x 1.25	1	
7	52121	HOSE, PUSH-ON 3/8" ID x 5-1/4"L	1	
8	11544	BARB, PUSH-ON 3/8 HOSE x 1/4 FPT	1	
9	10776	PIPE PLUG 1/4 NPT	1	
10	10249	BELTAX-31	2	
11	40005	SHEAVE 3" OD x 2Gr.A x 3/4" BORE	1	
12		KEY - INCL./ ENGINE	1	
13	52109	COVER, BELT	1	
14	52110	COVER BOTTOM, BELT	1	
15	10834	SCREW, CAP 1/4-20 x 1/2	2	
16	10038	WASHER, LOCK 1/4-20	2	
17	10326	SCREW, CAP 5/8-11 x 3	1	
18	10457	WASHER, LOCK, EXT. TOOTH 5/8	1	



NOTES:



NOTES:



Printed in USA

LIMITED EQUIPMENT WARRANTY

Equipment Development Company, Inc. herein referred to as EDCO warrants that each new unit manufactured by EDCO to be free from defects in material and workmanship in normal use and service for a period of (1) one year (except in the case of the cutter drum assembly on all model concrete asphalt planes, in which case the warranty period shall be 90 days) from date of shipment to the original retail or equipment rental center owner.

EDCO will, at its option, repair or replace, at the EDCO factory or at a point designated by EDCO any part, which shall appear to the satisfaction of EDCO inspection to have been defective in material or workmanship.

This warranty, does not apply to failure occurring as a result of abuse, misuse, negligent repairs, corrosion, erosion, normal wear and tear, alterations or modifications made to the product without express written consent of EDCO: or failure to follow the recommended operating practices and maintenance procedures as provided in the products operating and maintenance manuals.

This warranty does not obligate EDCO to bear any transportation charges in connection with the replacement or repair of defective parts. This warranty does not obligate EDCO to bear any expense for travel time or of personnel in connection with any service calls.

Accessories or equipment furnished and installed on the product by EDCO but manufactured by others, including but not limited to engines, motors, electrical equipment, transmissions, etc., shall carry the accessory manufacturers' own warranty.

THIS WARRANTY IS IN LIEU OF ALL OTHER WARRANTIES, EXPRESSED OR IMPLIED, OR STATUTORY, INCLUDING ANY WARRANTIES OF MERCHANTABILITY OR OF FITNESS FOR A PARTICULAR PURPOSE.

LIABILITY LIMITATIONS

The remedies of the user set forth under provisions of warranty outlined above are the exclusive and total liability of EDCO with the respect to their sale or the equipment and service furnished hereunder, in connection with the performance or breach thereof, or from the sale, delivery, installation, repair or technical direction covered by or furnished under the sale, whether based on contract, warranty, negligence, indemnity, strict liability, or otherwise shall not exceed the purchase price of the unit of equipment upon which such liability is based.

EDCO will not in any event be liable to the user, any successors in interest or any beneficiary or assignee relating to this sale for any consequential, incidental, indirect, special or punitive damages arising out of this sale or any breach thereof, or any defects on, or failure of, or malfunction of the equipment under this sale based upon loss of use, lost profits or revenue, interest, lost goodwill, work stoppage, impairment of other goods, loss by reason of shutdown or non-operation, increased expenses of operation of the equipment, cost of purchase or replacement power of claims of users or customers of the user for service interruption whether or not such loss or damage is based on contract, warranty, negligence, indemnity, strict liability, or otherwise.

EDCO reserves the right to modify, alter and improve any part or parts without incurring any obligation to replace any part or parts previously sold without such modified, altered or improved part or parts.

No person is authorized to give any other warranty or to assume any additional obligation on EDCO's behalf unless made in writing and signed by an officer of EDCO.

Equipment Development Company, Inc.

USE ONLY GENUINE EDCO PARTS AND ACCESSORIES

For your own safety, the safety of others and the life of your machine





Printed in USA