REVISED STARTING SERIAL # 061010202

PARTS LIST MANUAL MODEL CS-18



18" COMPACT CONCRETE/ASPHALT WALK-BEHIND MODELS					
SI	KU NO.	MODEL NO.	POWER OPTION		
3	6100	CS18-13H	HONDA ENGINE 13 HP GX390K1-QXC9		
3	6500	CS18-13.5RS	ROBIN SUBARU ENGINE 13.5 HP EH41-OYD0031		



READ AND UNDERSTAND THE OPERATORS INSTRUCTION MANUAL THOROUGHLY BEFORE ATTEMPTING TO OPERATE THIS EQUIPMENT. Death or serious injury could occur if this machine is used improperly.



SAFETY MESSAGES



The safety instructions are proceeded by a graphic alert message of DANGER, WARNING, or CAUTION.



Indicates an imminent hazard which, if not avoided, will result in death or serious injury.



Indicates an imminent hazard which, if not avoided, can result in death or serious injury.



Indicates hazards which, if not avoided, could result in serious injury and or damage to the equipment.

GASOLINE '

Powered Equipment







 Do not operate gasoline powered equipment without adequate ventilation. Carbon monoxide is an invisible, odorless gas that can kill.

ELECTRICAL

Powered Equipment





<u>ELECTRICAL HAZARD</u> - Be sure equipment is properly grounded.
 Failure to comply could kill or result in serious injury.



The engine exhaust from this product contains chemicals known to the State of California to cause cancer, birth defects or other reproductive harm.

GENERAL INSTRUCTIONS-





- You must read and understand the operators instruction manual and all other manuals associated with this machine. For your safety and the safety of others around you, it is extremely important to fully understand how to operate this machine in the way it was intended. Different model machines or older/newer versions of the same model may have different parts and controls that you need to understand. If instructions are not readable or available DO NOT USE this machine and contact the factory for a replacement Manual.
- You must be able to physically handle the bulk weight and power of this machine. If not properly controlled this machine can cause death or serious injury.
- Do not operate this machine in an impaired mental state. You must be able to exercise good judgement and reactions to maintain a safe working environment.
- This is a "one person" machine which means only one operator can
 be operating the machine at any one time. For the safety of others,
 maintain a safe operating distance to other personnel. Your work
 area should be defined and appropriately marked so bystanders and
 coworkers do not stand or walk near this machine and end up seriously
 injured by flying debris or exposing them to harmful noise or dust.
- This equipment is for Commercial use. Although this is a "one person" machine your work team should understand how to shut this machine off and guickly get medical help if an accident strikes the operator.
- Keep all guards in place during operation. The guards are to provide protection from inadvertent contact with dangerous moving parts, pinch points, or hot surfaces.
- Wear appropriate Personal Protective Equipment (PPE) including safety glasses, safety boots, work gloves, respiratory protection, hearing protection, and head protection. Do not wear loose clothing that can get tangled in moving parts. Failure to do so could result

- in dismemberment or death. Wear an approved respirator when removing hazardous materials or when grinding/cutting dry materials. Some dust particles such as concrete dust can contain silicate particles which can cause silicosis (a very serious lung disease). Contact NIOSH or OSHA for further details. When wet grinding/cutting, avoid contact with the concrete/asphalt slurry which can cause serious skin irritations.
- You must maintain this machine per the maintenance schedule in the
 operator manual. Remember before adjusting, servicing, or fueling this
 machine, disconnect the source of power to the machine by disconnecting the spark plug (Gas models), or by unplugging the electrical
 power cord (electric models) or air hose (Pneumatic models) AT THE
 MACHINE so you can assure yourself it remains unplugged while you
 are working on it. Do not modify this machine. Use only genuine EDCO
 parts and accessories. Repairs and service should be performed by
 approved EDCO dealers or authorized technicians.
- You should look carefully around the area before you begin work so you can identify potential hazards such as deck inserts, pipes, columns, openings, electrical cords or outlets, or any other objects protruding from the slab surface.
- This machine has no brain so you must use your own. There is no substitute for safety. The safety decals on the machine are to serve as a reminder for information you must already know before you begin using this machine. Take a moment to reread the safety decals each time you use the machine. If your machine is missing any decals, contact the factory for a replacement (EDCO 1-800-638-3326).



PARTS LIST MANUAL MODEL CS-18

<u>Section</u>	Page Number
Safety Messages/General Instructions How To Order Replacement Parts. Illustration 1: Main Frame Grouping Illustration 2: Arbor & Blade Guard Grouping Illustration 3: Engine & Belt Drive Grouping Illustration 4: Optional Water Tank Assembly Limited Equipment Warranty	

HOW TO ORDER REPLACEMENT PARTS

ш	10 illisure product salety and reliability, al-
ways	use genuine EDCO replacement parts when
makin	g repairs to the equipment.
П	When calling for parts, specify the MODEL

- and SERIAL NUMBER of the machine which can be found on the NAME PLATE. Keep that information in the space provided. In addition to this information, give part number, description and quantity as listed on the parts list to your parts representative.
- ☐ Please note: Due to improvements and changes in the equipment, the illustrations shown may be different than the actual machine.

FILL IN INFORMATION BELOW

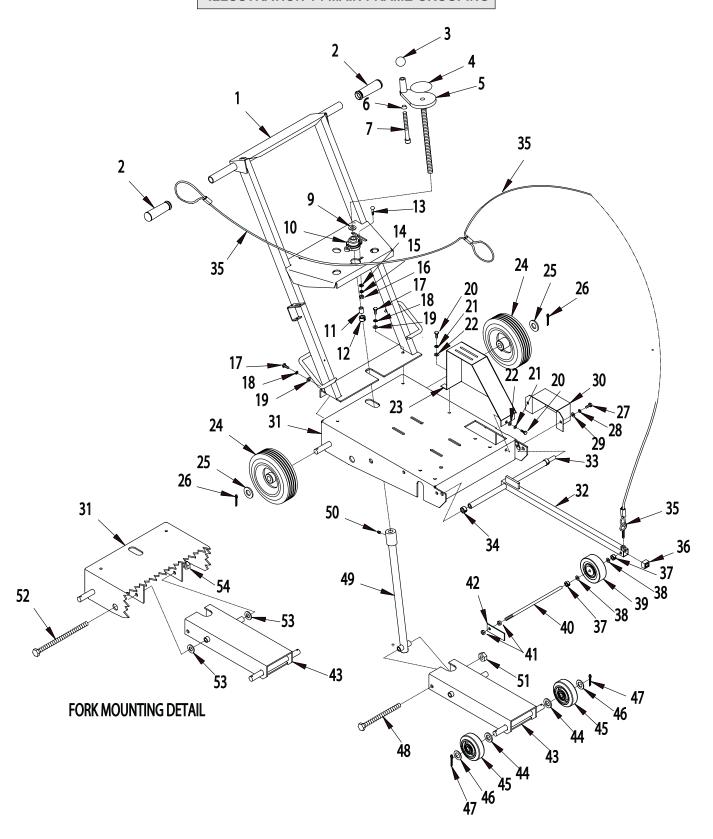
Date of Purchase	
Name of Machine	
Model#	
Serial#	
Dalt Charles	

Toll Free: 1-800-638-3326 FAX: 1-800-447-3326 email: sales@edcoinc.com

www.edcoinc.com



ILLUSTRATION 1: MAIN FRAME GROUPING



Printed in USA

©2006

Page 4

100 Thomas Johnson Drive, Frederick, MD 21702-4600 USA Phone (301) 663-1600 • 1-800-638-3326 Fax (301) 663-1607 • 1-800-447-3326



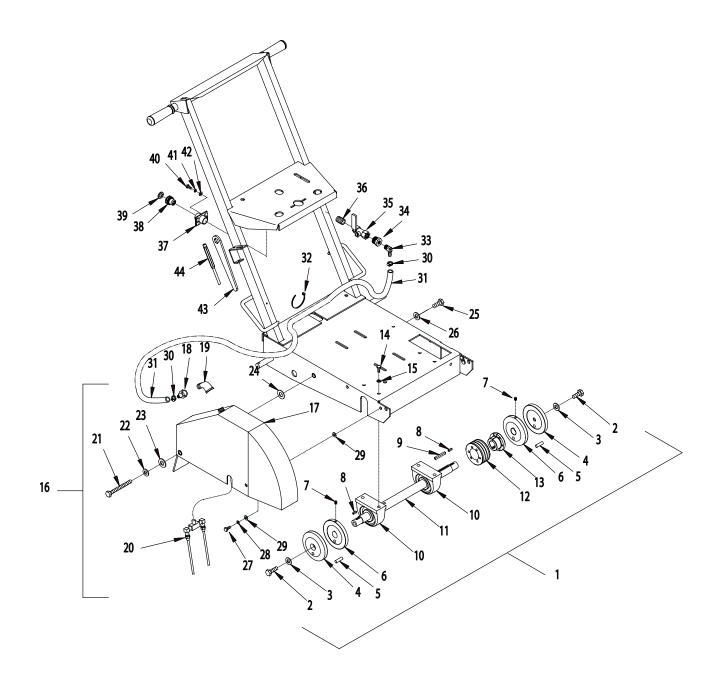
	PARTS LISTING - ILLUSTRATION 1 : MAIN FRAME GROUPING							
ITEM#	PART# DI	ESCRIPTION	QTY.	ITEM#	PART#	DESCRIPTION	QTY.	
1	53007 HANI	DLE BAR	1	29	10025	WASHER, FLAT 3/8	2	
2	10608 GRIP	P, HAND 1" MODEL AT	2	30	53014	GUARD, ARBOR	1	
3	14023 KNO	B, BALL 1-3/8 W/ 1/2-13THD., BLK.	1	31	53001	MAIN FRAME	1	
4	61106 DEC/	AL, CUT CONTROL - DN/UP (LARGE)	1	32	53008	GUIDE BAR	1	
5	51075 HANI	DWHEEL, LARGE W/ 5/8-8 X 13"ROD	1	33	53009	ROD, GUIDE BAR 1/2"DIA. x 16-3/4"L	1	
6	50550 SLEE	EVE FOR 1/2" CAPSCREW, TAPERED	1	34	10431	COLLAR, LOCKING 1/2"ID	2	
7	10346 SCRI	EW, SKT. HD. CAP 1/2-13 X 4-1/2 ZINC	1	35	56221	ROPE, GUIDE BAR	1	
9	10073 WAS	HER, FLAT 5/8	1	36	51078	PLUG, SQ. TUBE 1 X 14 GA., BLACK	1	
10	80009 BEAF	RING, BALL 5/8" 2-HOLE FLANGE	1	37	27084	COLLAR, LOCKING 3/8"ID	2	
11	55010 SPAC	CER, HANDWHEEL 5/8"ID X 3/4"L	1	38	10025	WASHER, FLAT 3/8	2	
12	10096 COLI	LAR, LOCKING 5/8"ID	1	39	50024	WHEEL 4 X 1-3/8 X 3/8"BORE	1	
13	10412 BOLT	Г, CARRIAGE 1/4-20 X 1	2	40	53010	ROD, GUIDE FLAG 3/8"DIA. x11-3/8"L	1	
14	10602 WAS	HER, FLAT 1/4	2	41	10014	NUT 3/8-24	2	
15	10038 WAS	HER, LOCK 1/4	2	42	53011	GUIDE FLAG	1	
16	10013 NUT	1/4-20	2	43	53002	FORK	1	
17	10053 SCRI	EW, CAP 5/16-18 X 3/4	4	44	10009	WASHER, FLAT 3/4	2	
18	10801 WAS	HER, LOCK 5/16	4	45	52001	WHEEL 4 X 1-1/2 X 3/4"BRG.	2	
19	10213 WAS	HER, FLAT 5/16	4	46	11597	WASHER .755"ID X 1.25"OD X .060"THK	(2	
20	10053 SCRI	EW, CAP 5/16-18 X 3/4	2	47	10306	PIN, COTTER 3/16 X 1-1/4	2	
21	10801 WAS	HER, LOCK 5/16	2	48	10329	SCREW, CAP 1/2-20 X 6	1	
22	10213 WAS	HER, FLAT 5/16	1	49	53003	LINKAGE, CUT CONTROL	1	
23	53031 COVI	ER, BELT	1	50	10808	FITTING, GREASE 1/4-28 STRAIGHT	1	
24	79013 WHE	EL 8 X 2-1/2 X 3/4"BRG.	2	51	10205	NUT, LOCK 1/2-20	1	
25	10009 WAS	HER, FLAT 3/4	2	52	10408	SCREW, CAP 1/2-13 X 9	1	
26	10306 PIN,	COTTER 3/16 X 1-1/4	2	53	10312	WASHER, FLAT 1/2	2	
27	10907 SCRI	EW, CAP 3/8-16 X 3/4	2	54	10407	NUT, LOCK 1/2-13	1	
28	10811 WAS	HER, LOCK 3/8	2					



©2006

Printed in USA

ILLUSTRATION 2: ARBOR & BLADE GUARD GROUPING





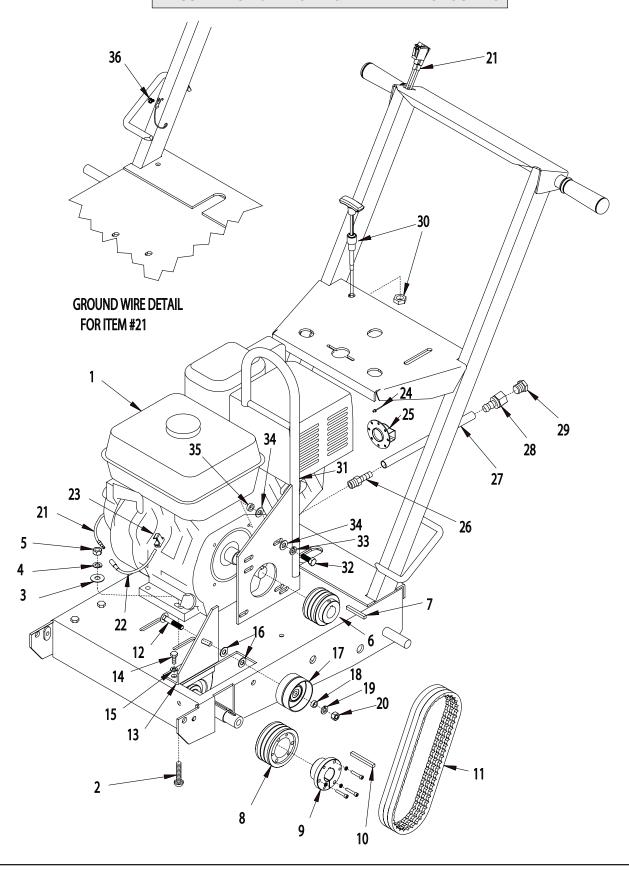
Fax (301) 663-1607 • 1-800-447-3326



PAR	PARTS LISTING - ILLUSTRATION 2 : ARBOR & BLADE GUARD GROUPING				
ITEM#	PART#	DESCRIPTION	QTY.		
1	53017A	ARBOR ASSY. COMPLETE (INCLUDES ITEMS 2-13)	1		
2	10321	SCREW, CAP 1/2-20 X 1-1/4	2		
3	10045	WASHER, LOCK 1/2	2		
4	53019	ARBOR BLADE CAP 4-1/2"	2		
5	10129	PIN, SHEAR PROOF 3/8 X 1-1/4	2		
6	53018	ARBOR BACKING PLATE 4-1/2"	2		
7	10139	SCREW, SET 1/4-20 X 5/16	2		
8	53024	KEY 3/16 SQ.x5/8	2		
9	10115	KEY 1/4 SQ.x2	1		
10	53020	BEARING, BALL 1-1/8" TPB	2		
11	53017	ARBOR SHAFT 20-1/2"L	1		
12	41136	SHEAVE 3.35"OD X 3GR.3V X SH (ILLUS. 3, ITEM 8)	1		
13	10547	BUSHING, SHEAVE SH X 1-1/8"BORE (ILLUS. 3, ITEM 9)	1		
14	53033	SCREW, CAP 7/16-14 X 7/8 (SEE ILLUS. 3, ITEM 14)	4		
15	10450	WASHER, LOCK 7/16 (SEE ILLUS. 3, ITEM 15)	4		
16	53015A	BLADE GUARD ASSEMBLY (INCLUDES ITEMS 17-20)	1		
17	53015	GUARD, BLADE 18"	1		
18	10729	BARB, 3/8HOSE X 1/2FPT	1		
19	10724	ELBOW, STREET 1/2NPT X 90 (BLACK)	1		
20	51026	NOZZLE, COOLANT 1/8MPT W/ 6"TUBES	1		
21	10409	SCREW, CAP 1/2-20 X 4-1/2	1		
22	10045	WASHER, LOCK 1/2	1		
23	10312	WASHER, FLAT 1/2	1		
24	10040	WASHER, GARRET 17/32"ID x 1"OD x .054"THK	1		
25	10304	SCREW, CAP 1/2-20x1	1		
26	10045	WASHER, LOCK 1/2	1		
27	10055	SCREW, CAP 3/8-16 X 1	1		
28	10801	WASHER, LOCK 3/8	2		
29	10025	WASHER, FLAT 3/8	2		
30	50069	CLAMP, HOSE, SAE #6, ADJ. TO 13/16	2		
31	53016	HOSE, WATER 3/8"ID X 43"L	1		
32	10982	TIE, CABLE, BLACK NYLON 11-1/4"	4		
33	10799	BARB ELBOW 90, 3/8HOSE X 1/4MPT	1		
34	51236	BUSHING, HEX 1/2 X 1/4 NPT (BRASS)	1		
35	10711	VALVE, BALL 1/2 FPT	1		
36	10728	PIPE NIPPLE, CLOSE 1/2NPT (BLACK)	1		
37	53028	BRACKET, WATER VALVE	1		
38	80021	CONN., SWIVEL FEM. 3/4HOSE X 1/2MPT	1		
39	10070	WASHER, HOSE 3/4 (INCLUDED WITH ITEM 38)	1		
40	10018	SCREW, CAP 1/4-20x3/4	2		
41	10038	WASHER, LOCK 1/4	2		
42	10602	WASHER, FLAT 1/4	2		
43	53021	WRENCH, ARBOR 3/4	1		
44	53035	PIN, ARBOR LOCKING	1		



ILLUSTRATION 3 : ENGINE & BELT DRIVE GROUPING



Printed in USA ©2006

Page 8

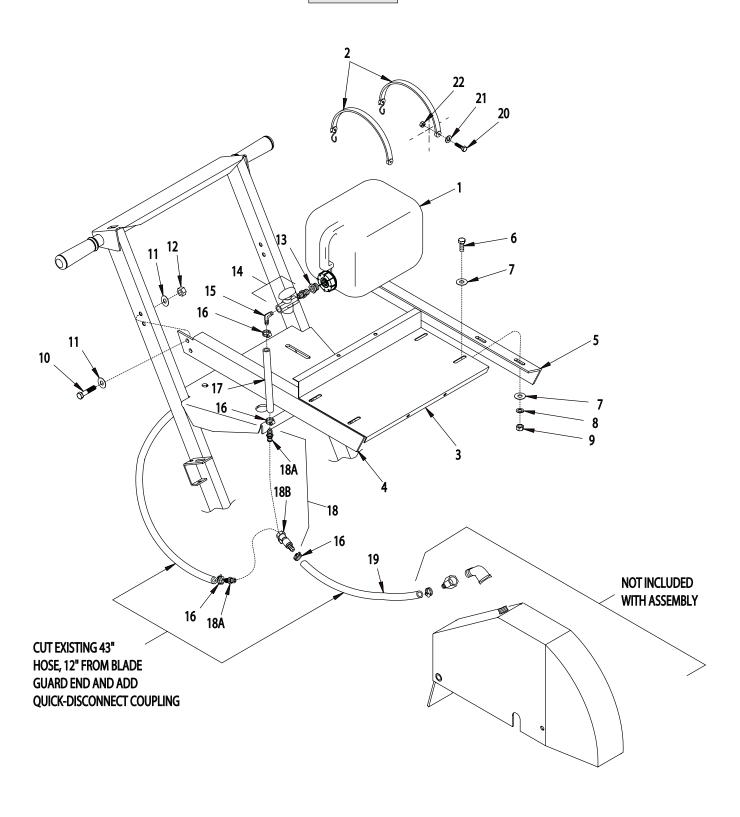
100 Thomas Johnson Drive, Frederick, MD 21702-4600 USA Phone (301) 663-1600 • 1-800-638-3326 Fax (301) 663-1607 • 1-800-447-3326 Website: www.edcoinc.com • Email: sales@edcoinc.com



PARTS LISTING - ILLUSTRATION 3 : ENGINE & BELT DRIVE GROUPING				
ITEM#	PART#	DESCRIPTION	QTY.	
1		ENGINE	1	
	15029	HONDA 13 HP GX390K1-QXC9		
	15066	ROBIN SUBARU 13.5 HP EH410YD0031		
2	10087	BOLT, CARRIAGE 3/8-16 X 1-3/4	4	
3	10025	WASHER, FLAT 3/8	4	
4	10811	WASHER, LOCK 3/8	4	
5	10404	NUT 3/8-16	4	
6	65238	SHEAVE 2.8"OD X 3GR.3V X 1"BORE	1	
7	40317	KEY 1/4 SQ X 1-5/8	1	
8	41136	SHEAVE 3.35"OD X 3GR.3V X SH (ILLUS. 2, ITEM 12)	1	
9	10547	BUSHING, SHEAVE SH X 1-1/8"BORE (ILLUS. 2, ITEM 13)	1	
10	10115	KEY 1/4SQ X 2 (ILLUS. 2, ITEM 9)	1	
11	53022	BELT 3VX-280	3	
12	10364	BOLT, CARRIAGE 3/8-16 X 2 FULL THD.	1	
13	53032	BRACKET, ILDER	1	
14	53033	SCREW, CAP 7/16-14 X 7/8 (SEE ILLUS. 2, ITEM 14)	2	
15	10450	WASHER, LOCK 7/16 (SEE ILLUS. 2, ITEM 15)	2	
16	10025	WASHER, FLAT 3/8 SAE	2	
17	53030	IDLER PULLEY, HD 2.75 X 1.44 X .38	1	
18	10113	SPACER, STEEL 9/16OD X 3/8ID X 7/32	1	
19	10811	WASHER, LOCK 3/8	1	
20	10404	NUT 3/8-16	1	
21	15201A	SWITCH SUBASSY., ROCKER ON-OFF	1	
22	53027	WIRE, STOP BUTTON SWITCH	1	
23	10970	CONN., WIRE QUICK-SPLICE 18-14 GA.	1	
24	10128	RIVET, BLIND 1/8 X .265L X .25HD	2	
25	10625	MUFFLER CAP, HONDA #18331-2E3-810	1	
26	11544	BARB, PUSH-ON 3/8HOSE X 1/4FPT	1	
27	52063	HOSE, PUSH-ON 3/8"IDX10-1/2"L	1	
28	11542	BARB, PUSH-ON 3/8HOSEX12MMX1.50	1	
29	10776	PIPE PLUG 1/4 NPT (BRASS)	1	
30	51081	CABLE, TURN-TO-LOCK CONTROL 72"	1	
31	30101	LIFTING BAIL, HONDA HORZ. SHAFT	1	
32	10055	SCREW, CAP 3/8-16 X 1	4	
33	10811	WASHER, LOCK 3/8	4	
34	10025	WASHER, FLAT 3/8 SAE	8	
35	10113	SPACER, STEEL 9/16OD X 3/8ID X 7/32	4	
36	10877	SCREW, CAP STSHW 10-24 X 1/2	1	



ILLUSTRATION 4 : OPTIONAL WATER TANK ASSEMBLY PART# 53050

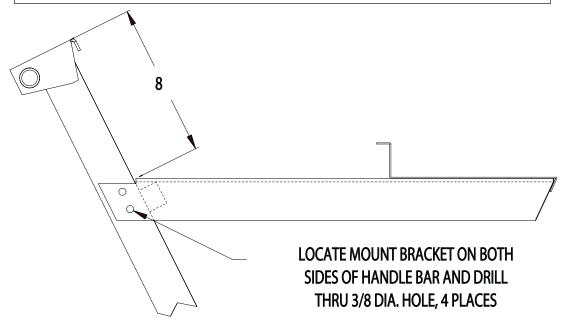


100 Thomas Johnson Drive, Frederick, MD 21702-4600 USA Phone (301) 663-1600 • 1-800-638-3326

Fax (301) 663-1607 • 1-800-447-3326



PARTS LISTING - ILLUSTRATION 4 : OPTIONAL WATER TANK ASSEMBLY					
ITEM#	PART#	DESCRIPTION	QTY.		
1	52031	DRUM, PLASTIC 5 GALLON, 3/4NPT CAP	1		
2	52035	TIE-DOWN STRAP, MOLDED RUBBER 24"	2		
		(REMOVE S-HOOK FROM ONE END)			
3	53051	TRAY, WATER TANK	1		
4	53052	MOUNT BRKT., WATER TANK, RIGHT SIDE	1		
5	53053	MOUNT BRKT., WATER TANK, LEFT SIDE	1		
6	10053	SCREW, CAP 5/16-18 X 3/4	4		
7	10213	WASHER, FLAT 5/16 SAE	8		
8	10801	WASHER, LOCK 5/16	4		
9	10054	NUT 5/16-18	4		
10	10029	SCREW, CAP 3/8-24 X 1-3/4	4		
11	10025	WASHER, FLAT 3/8 SAE	8		
12	10004	NUT, LOCK 3/8-24	4		
13	52034	BUSHING, HEX 3/4 X 1/4 NPT (BRASS)	1		
14	52032	VALVE KIT, STOPCOCK 1/4 NPT	1		
	(V	ALVE & 1/4 NPT THREADED END CONNECTOR)			
15	10799	BARB ELBOW 90, 3/8HOSE X 1/4MPT	1		
16	10714	CLAMP, HOSE, SAE #4, ADJ. TO 5/8"	4		
17	53054	HOSE, WATER 3/8"ID X 7"L	1		
18	11637	COUPLING, QUICK-DISCONNECT 3/8" SPL	-		
18A	M	ALE HALF ONLY	2		
18B	FE	EMALE HALF ONLY	1		
19	HC	DSE, WATER 3/8"ID X 12"L	1		
	(NOT INCLUDED W/ KIT, CUT FROM EXISTING HOSE)				
20	10031	SCREW, CAP 1/4-20 X 1	2		
21	10213	WASHER, FLAT 5/16 SAE	2		
22	10861	NUT, KEPS 1/4-20	2		





LIMITED EQUIPMENT WARRANTY OF SALE - TERMS & CONDITIONS

Equipment Development Company, Inc. herein referred to as EDCO (Seller) warrants that each new unit manufactured by EDCO to be free from defects in material and workmanship in normal use and service for a period of (1) one year (except for the cutter drum assembly on all model concrete/asphalt planes, in which case the warranty period shall be 90 days) from date of shipment to the original retail or equipment rental center owner.

Accessories or equipment furnished and installed on the product by EDCO but manufactured by others, including, but not limited to engines, motors, electrical components, transmissions etc., shall carry the accessory manufacturers own warranty.

EDCO will, at its option, repair or replace, at the EDCO factory or at a point designated by EDCO, any part which shall appear to the satisfaction of EDCO inspection to have been defective in material or workmanship

EDCO reserves the right to modify, alter and improve any part or parts without incurring any obligation to replace any part or parts previously sold without such modified, altered or improved part or parts.

This warranty is in lieu of and excludes all other warranties, expressed, implied, statutory, or otherwise created under applicable law including, but not limited to the warranty of merchantability and the warranty of fitness for a particular purpose in no event shall seller or the manufacturer of the product be liable for special, incidental, or consequential damages, including loss of profits, whether or not caused by or resulting from the negligence of seller and/or the manufacturer of the product unless specifically provided herein. In addition, this warranty shall not apply to any products or portions there of which have been subjected to abuse, misuse, improper installation, maintenance, or operation, electrical failure or abnormal conditions and to products which have been tampered with, altered, modified, repaired, reworked by anyone not approved by seller or used in any manner inconsistent with the provisions of the above or any instructions or specifications provided with or for the product

FORCE MAJEURE

Seller's obligation hereunder are subject to, and Seller shall not be held responsible for, any delay or failure to make delivery of all or any part of the Product due to labor difficulties, fires, casualties, accidents, acts of the elements, acts of God, transportation difficulties, delays by a common carrier, inability to obtain Product, materials or components or qualified labor sufficient to timely perform part of or all of the obligations contained in these terms and conditions, governmental regulations or actions, strikes, damage to or destruction in whole or part of manufacturing plant, riots, terrorist attacks or incidents, civil commotions, warlike conditions, flood, tidal waves, typhoon, hurricane, earthquake, lightning, explosion or any other causes, contingencies or circumstances within or without the United States not subject to the Seller's control which prevent or hinder the manufacture or delivery of the Products or make the fulfillment of these terms and conditions impracticable. In the event of the occurrence of any of the foregoing, at the option of Seller, Seller shall be excused from the performance under these Terms and Conditions, or the performance of the Seller shall be correspondingly extended.

This document sets forth the terms and conditions pursuant to which the purchaser ("Purchaser") will purchase and Equipment Development Co.Inc. ("Seller")will sell the products, accessories, attachments (collectively the Products") ordered by the Purchaser. These terms and conditions shall govern and apply to the sale of Seller's Products to Purchaser, regardless of any terms and conditions appearing on any purchase order or other forms submitted by Purchaser to Seller, or the inconsistency of any terms therein and herein.

1. PRICE

All prices set forth on any purchase order or other document are F.O.B. Sellers facility or distribution point, as may be determined by Seller (F.O.B.Point). All prices are exclusive of any and all taxes, including, but not limited to, excise, sales, use, property or transportation taxes related to the sale or use of the Products, now or hereafter imposed, together with all penalties and expenses. Purchaser shall be responsible for collecting and/or paying any and all such taxes, whether or not they are stated in any invoice for the Products. Unless otherwise specified herein, all prices are exclusive of inland transportation, freight, insurance and other costs and expenses relating to the shipment of the Products from the F.O.B. point to Purchaser's facility. Any prepayment by Seller of freight insurance and other costs shall be for the account of Purchaser and shall be repaid to Seller.

2. PAYMENT TERMS

Payment terms are as follows. 2% 10 days (to approved and qualified accounts). Net 30 days. This is a cash discount for invoices paid within 10 days after the invoice date, regardless of date of receipt of shipment. This is not a trade discount and will not be granted to accounts that do not adhere to stated terms.

*All past due accounts are subject to a late payment fee of 1.5% per month or a maximum allowed by law if different, along with the expenses incidental to collection including reasonable attorney's fees and costs.

*Seller reserves the right to hold shipments against past due accounts.

*Seller reserves the right to alter payment terms.

3. FREIGHT TERMS

All shipments will be made F.O.B. shipping point as designated in these Terms and Conditions, and title shall pass at the F.O.B. point. Delivery to the initial common carrier shall constitute delivery to the Purchaser. Any claims for loss or damage during shipment are to be filed with carrier by the Purchaser. Seller will not assume responsibility for the performance of the carrier.

Back orders will be shipped in the most practical fashion with charges consistent with our freight policy established with the original order. UPS, FED EX, MAIL or shipments by other couriers are subject to the same terms and conditions as outlined in paragraph #3"Freight Terms".

4. DELIVERY, DAMAGES, SHORTAGES

Seller shall use reasonable efforts to attempt to cause the Products to be delivered as provided for in these Terms & Conditions. Delivery to the initial common carrier shall constitute the delivery to the Purchaser. Sellers responsibility, in so far as transportation risks are concerned ceases upon the delivery of the Products in good condition to such carrier at the F.O.B. point and all the Products shall be shipped at the Purchaser's risk. Seller shall not be responsible or liable for any loss of income and/or profits, or incidental, special, consequential damages resulting from Seller's delayed performance in shipment and delivery.

5. RETURN OF DEFECTIVE PRODUCTS

Defective or failed material shall be held at the Purchaser's premises until authorization has been granted by Seller to return or dispose of Products. Products that are to be returned for final inspection must be returned Freight Prepaid in the most economical way. Credit will be issued for material found to be defective upon Seller's inspection based on prices at time of purchase.

6. PRODUCTS ORDERED IN ERROR

Products may be returned, provided that claim is made and Seller is notified within 7 days of receipt of Products, and the Products are in original buyer's possession not more than 30 days prior to return, subject to Seller's approval. If Products are accepted for return, they must be Freight Prepaid and buyer will be charged a minimum of 15% restockling charge, plus a charge back for outbound freight charges if the original order was shipped prepaid. Returns are not accepted for any Products that are specifically manufactured to meet the buyer's requirement of either specifications or quantity.

AGREEMENTS

These Terms and Conditions constitute the entire agreement between Seller and Purchaser as it relates to terms and conditions of sale, and supersedes any and all prior oral or written agreements, correspondence, quotations or understandings heretofore in force between the parties relating to the subject matter hereof. There are no agreements between Seller and Purchaser with respect to the Product herein except those specifically set forth in and made part of these terms and conditions. Any additional terms, conditions and/or prices are rejected by Seller.

These terms and conditions may be modified, cancelled or rescinded only by a written agreement of both parties executed by their duly authorized agents.

USE ONLY GENUINE EDCO PARTS & ACCESSORIES For your own safety, the safety of others and the life of your machine.

Equipment Development Company, Inc.



©2006

Printed in USA