STARTING SERIAL #081210028

## PARTS LIST MANUAL

# 8" SCARI-LITE MINI-PLANERS





READ AND UNDERSTAND THE OPERATORS INSTRUCTION MANUAL THOROUGHLY BEFORE ATTEMPTING TO OPERATE THIS EQUIPMENT. Death or serious injury could occur if this machine is used improperly.



## SAFETY MESSAGES

The safety instructions are proceeded by a graphic alert message of DANGER, WARNING, or CAUTION.



Indicates an imminent hazard which, if not avoided, will result in death or serious injury.

WARNING

Indicates an imminent hazard which, if not avoided, can result in death or serious injury.



Indicates hazards which, if not avoided, could result in serious injury and or damage to the equipment.

### GASOLINE Powered Equipment



 Do not operate gasoline powered equipment without adequate ventilation. Carbon monoxide is an invisible, odorless gas that can kill.

#### ELECTRICAL Powered Equipment



 <u>ELECTRICAL HAZARD</u> - Be sure equipment is properly grounded. Failure to comply could kill or result in serious injury.



WARNING

The engine exhaust from this product contains chemicals known to the State of California to cause cancer, birth defects or other reproductive harm.

## **GENERAL INSTRUCTIONS-**

- You must read and understand the operators instruction manual and all other manuals associated with this machine. For your safety and the safety of others around you, it is extremely important to fully understand how to operate this machine in the way it was intended. Different model machines or older/newer versions of the same model may have different parts and controls that you need to understand. If instructions are not readable or available DO NOT USE this machine and contact the factory for a replacement Manual.
- You must be able to physically handle the bulk weight and power of this machine. If not properly controlled this machine can cause death or serious injury.
- Do not operate this machine in an impaired mental state. You must be able to exercise good judgement and reactions to maintain a safe working environment.
- This is a "one person" machine which means only one operator can be operating the machine at any one time. For the safety of others, maintain a safe operating distance to other personnel. Your work area should be defined and appropriately marked so bystanders and coworkers do not stand or walk near this machine and end up seriously injured by flying debris or exposing them to harmful noise or dust.
- This equipment is for Commercial use. Although this is a "one person" machine your work team should understand how to shut this machine off and quickly get medical help if an accident strikes the operator.
- Keep all guards in place during operation. The guards are to provide protection from inadvertent contact with dangerous moving parts, pinch points, or hot surfaces.
- Wear appropriate Personal Protective Equipment (PPE) including safety glasses, safety boots, work gloves, respiratory protection, hearing protection, and head protection. Do not wear loose clothing that can get tangled in moving parts. Failure to do so could result

in dismemberment or death. Wear an approved respirator when removing hazardous materials or when grinding/cutting dry materials. Some dust particles such as concrete dust can contain silicate particles which can cause silicosis (a very serious lung disease). Contact NIOSH or OSHA for further details. When wet grinding/cutting, avoid contact with the concrete/asphalt slurry which can cause serious skin irritations.

CAUTION

- You must maintain this machine per the maintenance schedule in the operator manual. Remember before adjusting, servicing, or fueling this machine, disconnect the source of power to the machine by disconnecting the spark plug (Gas models), or by unplugging the electrical power cord (electric models) or air hose (Pneumatic models) AT THE MACHINE so you can assure yourself it remains unplugged while you are working on it. Do not modify this machine. Use only genuine EDCO parts and accessories. Repairs and service should be performed by approved EDCO dealers or authorized technicians.
- You should look carefully around the area before you begin work so you can identify potential hazards such as deck inserts, pipes, columns, openings, electrical cords or outlets, or any other objects protruding from the slab surface.
- This machine has no brain so you must use your own. There is no substitute for safety. The safety decals on the machine are to serve as a reminder for information you must already know before you begin using this machine. Take a moment to reread the safety decals each time you use the machine. If your machine is missing any decals, contact the factory for a replacement (EDCO 1-800-638-3326).





## PARTS LIST MANUAL 8" SCARI-LITE MINI-PLANER

## TABLE OF CONTENTS

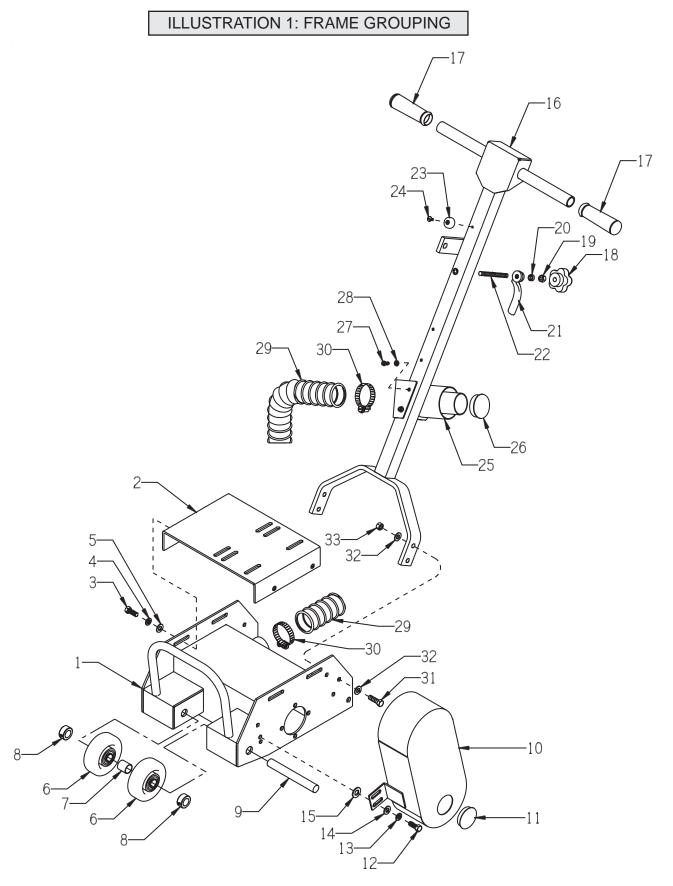
Section	Page Number
Safety Messages and General Instructions	2
How To Order Replacement Parts.	3
Illustration 1: Frame Grouping	
Illustration 2: Rear Fork & Cam Lever Grouping	
Illustration 3: Drum Shaft & Bearing Grouping	
Illustration 4: Cutter Drum Assembly	
Illustration 5: Motor & Belt Drive Grouping	
Illustration 6: Engine & Belt Drive Grouping	12
Illustration 7: Switch Wiring Diagram	
Illustration 8: Wiring Diagram for 1.5HP 60Hz Motor	
Illustration 9: Wiring Diagram for 1.75HP 50Hz Motor	
Limited Equipment Warranty of Sale - Terms & Conditions	16 (Back Page)

## HOW TO ORDER REPLACEMENT PARTS

- To insure product safety and reliability, always use genuine EDCO replacement parts when making repairs to the equipment.
- When calling for parts, specify the MODEL and SERIAL number of the machine, which can be found on the NAME PLATE. Keep that information in the space provided. In addition to this information, give part number, description, and quantity as listed on the parts list to your parts representative.
- Please note: Due to improvements and changes in the equipment, the illustrations shown may be different than the actual machine.

FILL IN INFORMATION BELOW
Date of Purchase
Model #
Serial #
SKU #





100 Thomas Johnson Drive, Frederick, MD 21702-4600 USA Phone (301) 663-1600 • 1-800-638-3326 Fax (301) 663-1607 • 1-800-447-3326 Website: www.edcoinc.com Email: sales@edcoinc.com

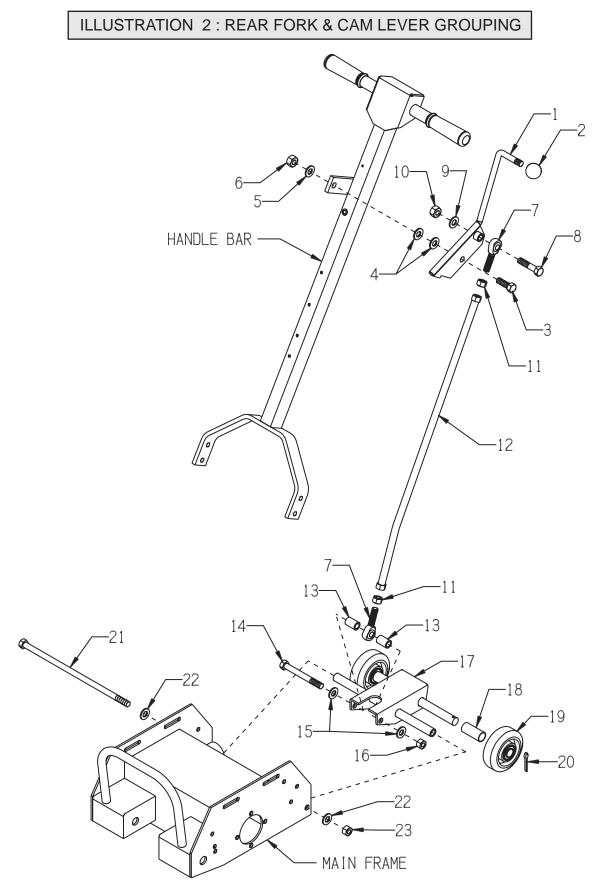


A Division of Equipment Development Company, Inc.

PARTS LISTING - ILLUSTRATION 1 : FRAME GROUPING			
ITEM #	PART #	DESCRIPTION	QTY.
1	66301	MAIN FRAME	1
2	66305	MOUNT, MOTOR/ENGINE	1
3	10055	SCREW, CAP 3/8-16 X 1	4
4	10811	WASHER, LOCK 3/8	4
5	10025	WASHER, FLAT 3/8 SAE	4
6	52001	WHEEL 4 X 1-1/2 X 3/4"BRG. ALUM./RUBBER	2
7	52010	SPACER, FRONT WHEEL 3/4ID X 15/16	1
8	10428	COLLAR, LOCKING 3/4"ID	2
9	66311	AXLE, FRONT WHEEL	1
10	66304	COVER, BELT	1
11	65022	PLUG, HOLE 2"	1
12	10907	SCREW, CAP 3/8-16 X 3/4	2
13	10811	WASHER, LOCK 3/8	2
14	10025	WASHER, FLAT 3/8 SAE	2
15	12230	CG227 SPACER 1/2"ID (ELECTRIC MODEL ONLY)	2
16	66303	HANDLE BAR	1
17	10608	GRIP, HAND 1" MODEL AT	2
18	10923	KNOB, FLUTED 3/8-16 X 2"DIA.	1
19	10404	NUT 3/8-16	1
20	10113	SPACER, STEEL 9/16OD X 3/8ID X 7/32	1
21	40044	NUT, TAIL HANDLE 3/8-16	1
22	66314	ROD, ALLTHREAD 3/8-16 X 4"L	1
23	52022	BUMPER, RUBBER 10D X 3/16ID X 7/16H	1
24	10830	SCREW, MACHINE 10-32 X 1/2	1
	10831	WASHER, LOCK, INT. TOOTH #10 (NOT SHOWN)	1
25	86347	BRACKET, MULTI-VAC PORT 2-3"	1
26	65021	CAP/PLUG 2" RED PLASTIC, FLANGED	1
27	10846	SCREW, CAP STSHW 1/4-20 X 1/2	2
28	10038	WASHER, LOCK 1/4	2
29	66313	HOSE, FLEX 2"ID X 18"L	1
30	10766	CLAMP, HOSE, SAE #28, ADJ. TO 2-1/4	2
31	10309	SCREW, CAP 3/8-24 X 1-1/4	2
32	10025	WASHER, FLAT 3/8 SAE	4
33	10058	NUT, LOCK 3/8-24 W/NYLON PATCH	2



©2008

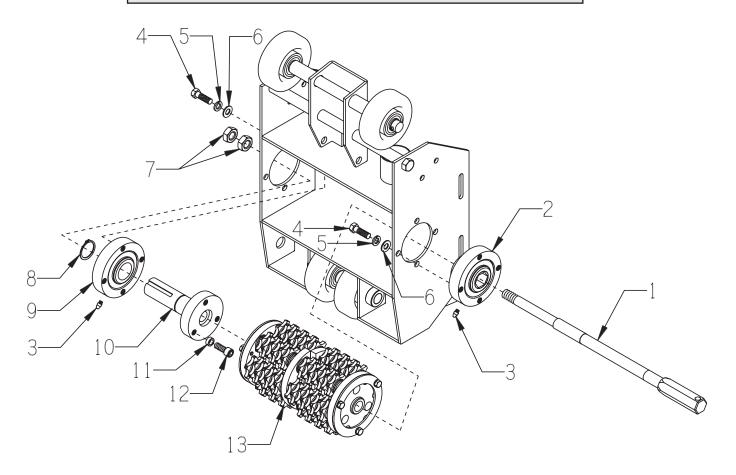


100 Thomas Johnson Drive, Frederick, MD 21702-4600 USA Phone (301) 663-1600 • 1-800-638-3326 Fax (301) 663-1607 • 1-800-447-3326 Website: www.edcoinc.com Email: sales@edcoinc.com

PARTS LISTING - ILLUSTRATION 2 : REAR FORK & CAM LEVER GROUPING			
ITEM #	PART #	DESCRIPTION	QTY.
1	66307	LEVER, CAM	1
2	14023	KNOB, BALL 1-3/8 W/ 1/2-13THD, BLK.	1
3	10308	SCREW, CAP 1/2-20 X 1-1/2	1
4	12230	CG227 SPACER 1/2"ID	2
5	10312	WASHER, FLAT 1/2 SAE	1
6	10205	NUT, LOCK 1/2-20	1
7	4805	ROD END, MALE 1/2-20	2
8	10347	SCREW, CAP 1/2-20 X 2-1/4	1
9	10312	WASHER, FLAT 1/2 SAE	1
10	10154	NUT, HEX NYLON LOCK 1/2-20	1
11	10072	NUT 1/2-20	2
12	66308	LINKAGE TUBE	1
13	66306	SPACER, LINKAGE	2
14	10386	SCREW, CAP 1/2-13 X 4-1/2	1
15	10312	WASHER, FLAT 1/2 SAE	2
16	10154	NUT, HEX NYLON LOCK 1/2-20	1
17	66302	FORK	1
18	65005	SPACER, REAR WHEEL, 2-1/8"	2
19	52001	WHEEL 4 X 1-1/2 X 3/4"BRG. ALUM./RUBBER	2
20	10306	PIN, COTTER 3/16 X 1-1/2	2
21	52014	SCREW, HEX HD CAP 1/2-13 X 14	1
22	10312	WASHER, FLAT 1/2 SAE	2
23	10155	NUT, HEX NYLON LOCK 1/2-13	1



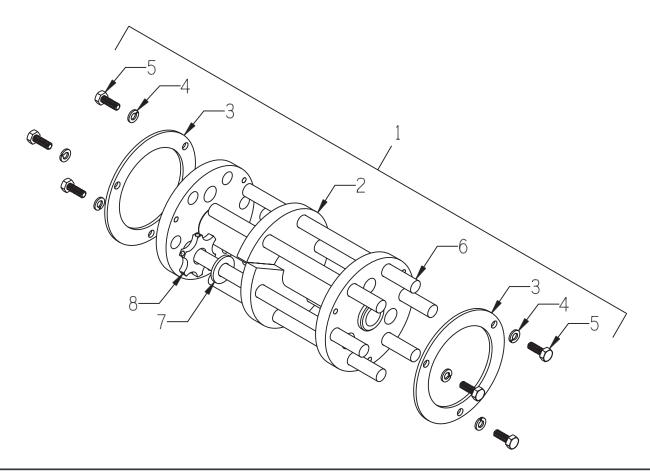
## ILLUSTRATION 3: DRUM SHAFT & BEARING GROUPING



ITEM #	PART #	DESCRIPTION	QTY.
1	65037	DRUM SHAFT 18-3/8"L	1
2	65057	BEARING ASSY. COMPLETE, 1"HEX BORE	1
3	10808	FITTING, GREASE 1/4-28 STRAIGHT	2
4	10309	SCREW, CAP 3/8-24 X 1-1/4 PLATED	8
5	10811	WASHER, LOCK 3/8	8
6	10025	WASHER, FLAT 3/8 SAE	8
7	65039	NUT, JAM 5/8-11 LEFT-HAND THREAD	2
8	10873	RETAINING RING, EXT. 1-1/4"	1
9	65056	BEARING ASSY. COMPLETE, 1-1/4"DIA.	1
10	65038	DRIVER	1
11	10114	SCREW, SKT. HD. CAP 3/8-24 X 2-1/4	3
12	10878	SCREW, SKT. HD. CAP 3/8-24 X 1	3
13		CUTTER DRUM ASSY. (REFER TO ILLUSTRATION 4)	1



## ILLUSTRATION 4: CUTTER DRUM ASSEMBLY

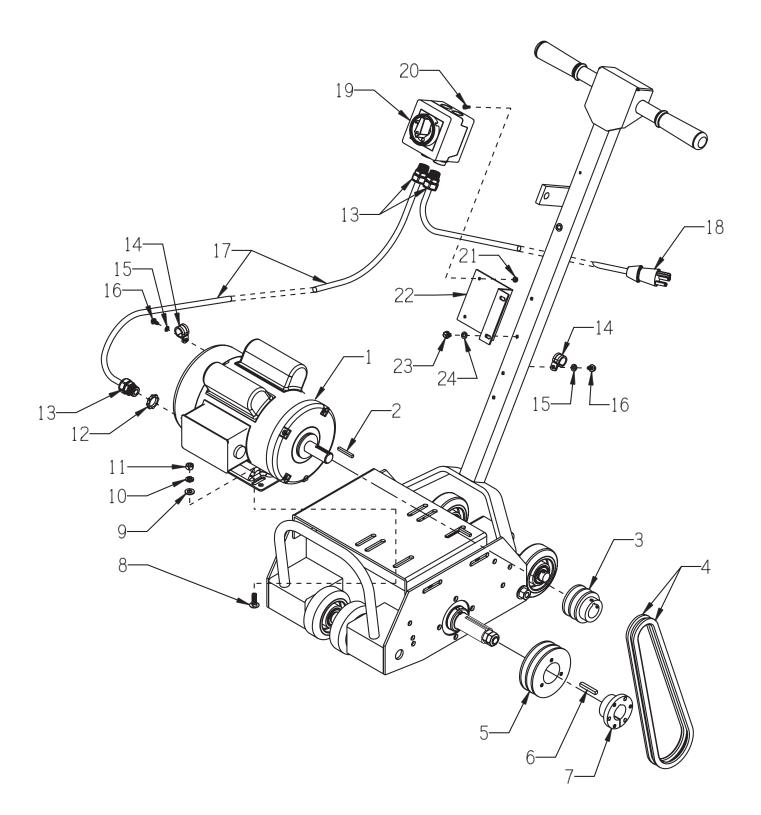


ITEM #	PART #	DESCRIPTION	QTY.
1	66309	DRUM ASSY. COMPLETE, CPL-8 (INCLUDES ITEMS 2-6)	1
2	66352	DRUM ONLY	1
3	66310	DRUM RETAINING RING	2
4	10038	WASHER, LOCK 1/4	6
5	10834	SCREW, CAP 1/4-20 X 1/2	6
6	20150	CP407 SHAFT 1/2 X 8-9/16"L	6
7	12230	CG227 SPACER 1/2"ID	*
8		CUTTER WHEELS	*
	20156	CP206T TUNGSTEN CARBIDE 1-3/4"OD X 5/8"ID X 1/4"THK	
	20236	CP204P POINTED STEEL 1-5/8"OD X 1/2"ID X 1/8"THK	
*NOTE:			

CUTTER WHEELS AND SPACERS ARE NOT INCLUDED WITH THE DRUM ASSEMBLY. THE NUMBER OF CUTTER WHEELS AND SPACERS VARY WITH TYPE OF SET-UP USED. REFER TO ASSEMBLY INSTRUCTIONS FOR SUGGESTED SET-UPS AND QUANTITIES.



## ILLUSTRATION 5: MOTOR & BELT DRIVE GROUPING



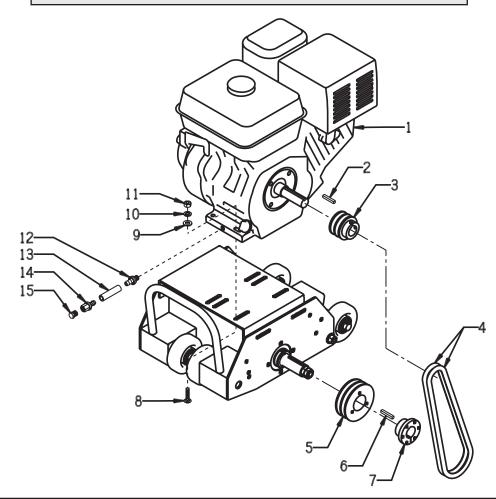
Printed in USA ©2008 Page 10 100 Thomas Johnson Drive, Frederick, MD 21702-4600 USA Phone (301) 663-1600 • 1-800-638-3326 Fax (301) 663-1607 • 1-800-447-3326 Website: www.edcoinc.com Email: sales@edcoinc.com



PARTS LISTING - ILLUSTRATION 5 : MOTOR & BELT DRIVE GROUPING			
ITEM #	PART #	DESCRIPTION	QTY.
1	16035	MOTOR, LEESON 1.5HP-1P-60HZ-1725RPM-115/230V	1
		<u>REPLACEMENT PARTS:</u>	
	16178	CAPACITOR, START, LEESON 003025.15 (500MFD 125V)	1
	16159	CAPACITOR, RUN, LEESON 003014.20 (20MFD 240V)	1
	16179	RESET BUTTON, LEESON 300033.02 (CED2705)	1
	16060	MOTOR, LEESON 1.75HP-1PH-50HZ-1425RPM-110/220V	1
		<u>REPLACEMENT PARTS:</u>	
	16191	CAPACITOR, START, LEESON 003025.11 (650MFD 125V)	1
	16183	CAPACITOR, RUN, LEESON 003025.15 (500MFD 125V)	1
	16133	RESET BUTTON, LEESON 2HP (BRJ42DA)	1
2		KEY 3/16"SQ. (INCLUDED W/ MOTOR)	1
3	66315	SHEAVE 2.5"OD X 2GR.A X 7/8"BORE (1.50HP 60Hz MOTOR)	1
	66316	SHEAVE 3.0"OD X 2GR.A X 7/8"BORE (1.75HP 50Hz MOTOR)	1
4	10253	BELT AX-27 (1.50HP 60Hz MOTOR)	2
	10252	BELT AP-26 (1.75HP 50Hz MOTOR)	2
5	65045	SHEAVE 4.05"OD X 2GR.A X SH (1.50HP 60Hz MOTOR)	1
	66317	SHEAVE 3.0"OD X 2GR.A X 1-1/4"B (1.75HP 50Hz MOTOR)	1
6	40317	KEY 1/4SQ X 1-5/8	1
7	10505	BUSHING, SHEAVE SH X 1-1/4"BORE (1.50HP 60Hz MOTOR)	1
		INCLUDES HARDWARE NOT SHOWN	
8	10918	BOLT, CARRIAGE 5/16-18 X 3/4	4
9	10213	WASHER, FLAT 5/16 SAE	4
10	10801	WASHER, LOCK 5/16	4
11	10054	NUT 5/16-18	4
12	10790	CONDUIT LOCK NUT 1/2 NP	1
13	40066	STRAIN RELIEF 1/2NPT X .350450"	3
14	11690	CLAMP, LOOM, 3/8"	2
15	10831	WASHER, LOCK, INT. TOOTH #10	2
16	10877	SCREW, CAP STSHW 10-24 X 1/2	2
17	77045	WIRE HARNESS 12/3 X 42"LOA	1
*18	86422	CORD W/ PLUG, 25FT. POWER	1
19	77043	SWITCH, ROTARY CAM ON/OFF, LOVATO	1
20	11663	SCREW, MACHINE 8-32 X 1/2	4
21	10462	NUT, KEPS 8-32	4
22	77042	BRACKET, LOVATO ROTARY CAM SWITCH	1
23	10846	SCREW, CAP STSHW 1/4-20 X 1/2	2
24	10038	WASHER, LOCK 1/4	2
*NOTE: POWER CORD INCLUDES A STRAIGHT BLADE PLUG FOR 115V ONLY.			
OTHER POWER OPTIONS DO NOT INCLUDE A PLUG WITH THE POWER CORD.			
•			



## ILLUSTRATION 6: ENGINE & BELT DRIVE GROUPING



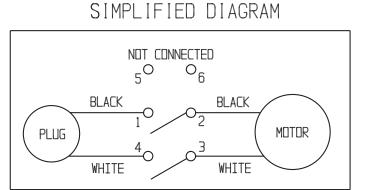
ITEM #	PART #	DESCRIPTION	QTY.
1	40387	ENGINE, HONDA GX160U1-QXC9 CYCLONE AIR CLEANER	1
2		KEY 3/16SQ (INCLUDED W/ ENGINE)	1
3	10559	SHEAVE 2.5"OD X 2GR.A X 3/4"BORE	1
4	10259	BELT AP-29	2
5	65045	SHEAVE 4.05"OD X 2GR.A X SH	1
6	40317	KEY 1/4SQ X 1-5/8	1
7	10505	BUSHING, SHEAVE SH X 1-1/4"BORE (INCLUDES HARDWARE NOT SHOWN)	1
8	10817	BOLT, CARRIAGE 5/16-18 X 1-1/2 F.T	4
9	10213	WASHER, FLAT 5/16 SAE	4
10	10801	WASHER, LOCK 5/16	4
11	10054	NUT 5/16-18	4
12	11541	BARB, PUSH-ON 3/8 HOSE X10MM X 1.25	1
13	56116	HOSE, PUSH-ON 3/8"ID X 3"L	1
14	11544	BARB, PUSH-ON 3/8 HOSE X 1/4FPT	1
15	10776	PIPE PLUG 1/4 NPT (BRASS)	1

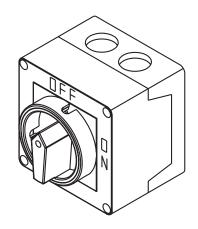
100 Thomas Johnson Drive, Frederick, MD 21702-4600 USA Phone (301) 663-1600 • 1-800-638-3326

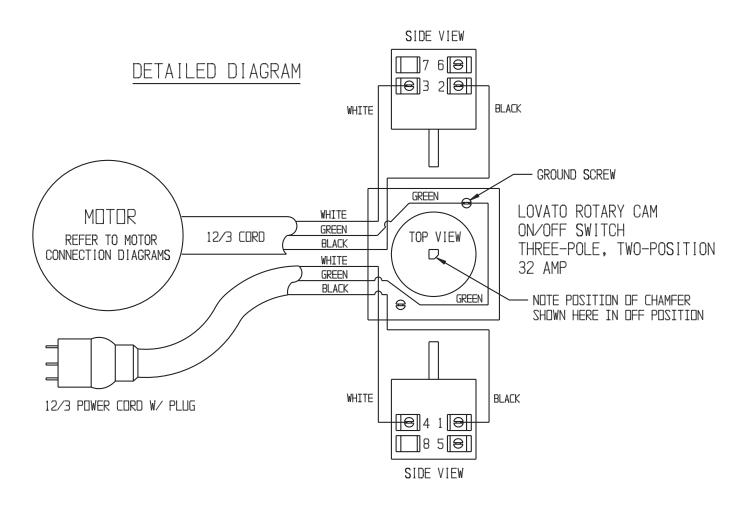
Printed in USA ©2008 Page 12 Phone (301) 663-1600 • 1-800-638-3326 Fax (301) 663-1607 • 1-800-447-3326 Website: www.edcoinc.com Email: sales@edcoinc.com



## **ILLUSTRATION 7: SWITCH WIRING DIAGRAM**





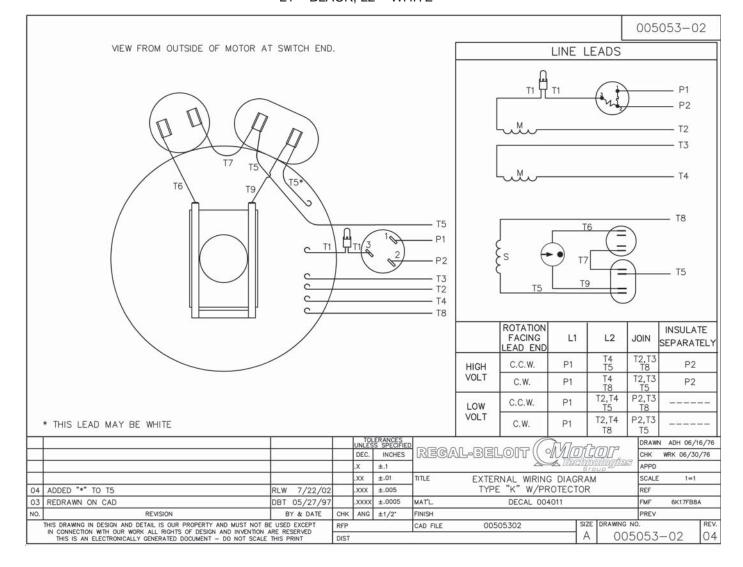




©2008

## ILLUSTRATION 8 : WIRING DIAGRAM FOR 1.5 HP 60Hz MOTOR

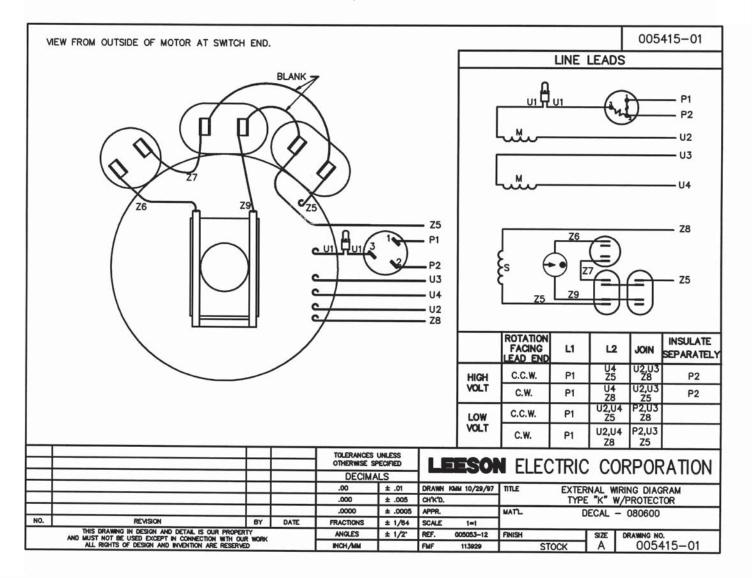
# USE CONNECTIONS FOR C.W. (CLOCK-WISE) ROTATION SHOWN BELOW HIGH VOLT = 230V, LOW VOLT = 115V L1 = BLACK, L2 = WHITE





## ILLUSTRATION 9: WIRING DIAGRAM FOR 1.75 HP 50Hz MOTOR

### USE CONNECTIONS FOR C.W. (CLOCK-WISE) ROTATION SHOWN BELOW HIGH VOLT = 220V, LOW VOLT = 110V L1 = BLACK, L2 = WHITE





#### LIMITED EQUIPMENT WARRANTY OF SALE - TERMS & CONDITIONS

Equipment Development Company, Inc. herein referred to as EDCO (Seller) warrants that each new unit manufactured by EDCO to be free from defects in material and workmanship in normal use and service for a period of (1) one year (except for the cutter drum assembly on all model concrete/asphalt planes, in which case the warranty period shall be 90 days) from date of shipment to the original retail or equipment rental center owner.

Accessories or equipment furnished and installed on the product by EDCO but manufactured by others, including, but not limited to engines, motors, electrical components, transmissions etc., shall carry the accessory manufacturers own warranty.

EDCO will, at its option, repair or replace, at the EDCO factory or at a point designated by EDCO, any part which shall appear to the satisfaction of EDCO inspection to have been defective in material or workmanship.

EDCO reserves the right to modify, alter and improve any part or parts without incurring any obligation to replace any part or parts previously sold without such modified, altered or improved part or parts.

This warranty is in lieu of and excludes all other warranties, expressed, implied, statutory, or otherwise created under applicable law including, but not limited to the warranty of merchantability and the warranty of fitness for a particular purpose in no event shall seller or the manufacturer of the product be liable for special, incidental, or consequential damages, including loss of profits, whether or not caused by or resulting from the negligence of seller and/or the manufacturer of the product unless specifically provided herein. In addition, this warranty shall not apply to any products or portions there of which have been subjected to abuse, misuse, improper installation, maintenance, or operation, electrical failure or abnormal conditions and to products which have been tampered with, altered, modified, repaired, reworked by anyone not approved by seller or used in any manner inconsistent with the provisions of the above or any instructions or specifications provided with or for the product

#### FORCE MAJEURE

Seller's obligation hereunder are subject to, and Seller shall not be held responsible for, any delay or failure to make delivery of all or any part of the Product due to labor difficulties, fires, casualties, accidents, acts of the elements, acts of God, transportation difficulties, delays by a common carrier, inability to obtain Product, materials or components or qualified labor sufficient to timely perform part of or all of the obligations contained in these terms and conditions, governmental regulations or actions, strikes, damage to or destruction in whole or part of manufacturing plant, riots, terrorist attacks or incidents, civil commotions, warlike conditions, flood, tidal waves, typhoon, hurricane, earthquake, lightning, explosion or any other causes, contingencies or circumstances within or without the United States not subject to the Seller's control which prevent or hinder the manufacture or delivery of the Products or make the fulfillment of these terms and conditions impracticable. In the event of the occurrence of any of the foregoing, at the option of Seller, Seller shall be excused from the performance under these Terms and Conditions, or the performance of the Seller shall be correspondingly extended.

This document sets forth the terms and conditions pursuant to which the purchaser ("Purchaser") will purchase and Equipment Development Co.Inc. ("Seller") will sell the products, accessories, attachments (collectively the Products ") ordered by the Purchaser. These terms and conditions shall govern and apply to the sale of Seller's Products to Purchaser, regardless of any terms and conditions appearing on any purchase order or other forms submitted by Purchaser to Seller, or the inconsistency of any terms therein and herein.

#### 1. PRICE

All prices set forth on any purchase order or other document are F.O.B. Sellers facility or distribution point, as may be determined by Seller (F.O.B.Point). All prices are exclusive of any and all taxes, including, but not limited to, excise, sales, use, property or transportation taxes related to the sale or use of the Products, now or hereafter imposed, together with all penalties and expenses. Purchaser shall be responsible for collecting and/or paying any and all such taxes, whether or not they are stated in any invoice for the Products. Unless otherwise specified herein, all prices are exclusive of inland transportation, freight, insurance and other costs and expenses relating to the shipment of the Products from the F.O.B. point to Purchaser's facility. Any prepayment by Seller of freight insurance and other costs shall be for the account of Purchaser and shall be repaid to Seller.

#### 2. PAYMENT TERMS

Payment terms are as follows. 2% 10 days (to approved and qualified accounts). Net 30 days. This is a cash discount for invoices paid within 10 days after the invoice date, regardless of date of receipt of shipment. This is not a trade discount and will not be granted to accounts that do not adhere to stated terms.

\*All past due accounts are subject to a late payment fee of 1.5% per month or a maximum allowed by law if different, along with the expenses incidental to collection including reasonable attorney's fees and costs.

\*Seller reserves the right to hold shipments against past due accounts.

\*Seller reserves the right to alter payment terms.

#### 3. FREIGHT TERMS

All shipments will be made F.O.B. shipping point as designated in these Terms and Conditions, and title shall pass at the F.O.B. point. Delivery to the initial common carrier shall constitute delivery to the Purchaser. Any claims for loss or damage during shipment are to be filed with carrier by the Purchaser. Seller will not assume responsibility for the performance of the carrier.

Back orders will be shipped in the most practical fashion with charges consistent with our freight policy established with the original order. UPS, FED EX, MAIL or shipments by other couriers are subject to the same terms and conditions as outlined in paragraph #3"Freight Terms".

#### 4. DELIVERY, DAMAGES, SHORTAGES

Seller shall use reasonable efforts to attempt to cause the Products to be delivered as provided for in these Terms & Conditions. Delivery to the initial common carrier shall constitute the delivery to the Purchaser. Sellers responsibility, in so far as transportation risks are concerned ceases upon the delivery of the Products in good condition to such carrier at the F.O.B. point and all the Products shall be shipped at the Purchaser's risk. Seller shall not be responsible or liable for any loss of income and/or profits, or incidental, special, consequential damages resulting from Seller's delayed performance in shipment and delivery.

#### 5. RETURN OF DEFECTIVE PRODUCTS

Defective or failed material shall be held at the Purchaser's premises until authorization has been granted by Seller to return or dispose of Products. Products that are to be returned for final inspection must be returned Freight Prepaid in the most economical way. Credit will be issued for material found to be defective upon Seller's inspection based on prices at time of purchase.

#### 6. PRODUCTS ORDERED IN ERROR

Products may be returned, provided that claim is made and Seller is notified within 7 days of receipt of Products, and the Products are in original buyer's possession not more than 30 days prior to return, subject to Seller's approval. If Products are accepted for return, they must be Freight Prepaid and buyer will be charged a minimum of 15% restocking charge, plus a charge back for outbound freight charges if the original order was shipped prepaid. Returns are not accepted for any Products that are specifically manufactured to meet the buyer's requirement of either specifications or quantity.

#### AGREEMENTS

These Terms and Conditions constitute the entire agreement between Seller and Purchaser as it relates to terms and conditions of sale, and supersedes any and all prior oral or written agreements, correspondence, quotations or understandings heretofore in force between the parties relating to the subject matter hereof. There are no agreements between Seller and Purchaser with respect to the Product herein except those specifically set forth in and made part of these terms and conditions. Any additional terms, conditions and/or prices are rejected by Seller.

These terms and conditions may be modified, cancelled or rescinded only by a written agreement of both parties executed by their duly authorized agents.

USE ONLY GENUINE EDCO PARTS & ACCESSORIES For your own safety, the safety of others and the life of your machine. Equipment Development Company, Inc.

Printed in USA ©2008 Page 16 100 Thomas Johnson Drive, Frederick, MD 21702-4600 USA Phone (301) 663-1600 • 1-800-638-3326 Fax (301) 663-1607 • 1-800-447-3326 Website: www.edcoinc.com Email: sales@edcoinc.com

CONTR<sub>x</sub>Systems