REVISED STARTING SERIAL # 091010107

PARTS LIST MANUAL MODEL TMC7





MODEL TMC7-5.5H

MODEL TMC7-1.5L

		7" TURBO MAX COMBO GRINDERS
SKU#	MODEL#	POWER OPTION
57100	TMC7-5.5H	HONDA GASOLINE ENGINE MODEL GXV160
57200	TMC7-1.5L	LEESON ELECTRIC MOTOR 1.5HP 60Hz 1-PHASE 115/230V



READ AND UNDERSTAND THE OPERATORS INSTRUCTION MANUAL THOROUGHLY BEFORE ATTEMPTING TO OPERATE THIS EQUIPMENT. Death or serious injury could occur if this machine is used improperly.



SAFETY MESSAGES



The safety instructions are proceeded by a graphic alert message of DANGER, WARNING, or CAUTION.



Indicates an imminent hazard which, if not avoided, will result in death or serious injury.



Indicates an imminent hazard which, if not avoided, can result in death or serious injury.



Indicates hazards which, if not avoided, could result in serious injury and or damage to the equipment.

GASOLINE T

Powered Equipment







 Do not operate gasoline powered equipment without adequate ventilation. Carbon monoxide is an invisible, odorless gas that can kill.

ELECTRICAL — Powered Equipment





<u>ELECTRICAL HAZARD</u> - Be sure equipment is properly grounded.
 Failure to comply could kill or result in serious injury.



The engine exhaust from this product contains chemicals known to the State of California to cause cancer, birth defects or other reproductive harm.

GENERAL INSTRUCTIONS-





- You must read and understand the operators instruction manual and all other manuals associated with this machine. For your safety and the safety of others around you, it is extremely important to fully understand how to operate this machine in the way it was intended. Different model machines or older/newer versions of the same model may have different parts and controls that you need to understand. If instructions are not readable or available DO NOT USE this machine and contact the factory for a replacement Manual.
- You must be able to physically handle the bulk weight and power of this machine. If not properly controlled this machine can cause death or serious injury.
- Do not operate this machine in an impaired mental state. You must be able to exercise good judgement and reactions to maintain a safe working environment.
- This is a "one person" machine which means only one operator can
 be operating the machine at any one time. For the safety of others,
 maintain a safe operating distance to other personnel. Your work
 area should be defined and appropriately marked so bystanders and
 coworkers do not stand or walk near this machine and end up seriously
 injured by flying debris or exposing them to harmful noise or dust.
- This equipment is for Commercial use. Although this is a "one person" machine your work team should understand how to shut this machine off and guickly get medical help if an accident strikes the operator.
- Keep all guards in place during operation. The guards are to provide protection from inadvertent contact with dangerous moving parts, pinch points, or hot surfaces.
- Wear appropriate Personal Protective Equipment (PPE) including safety glasses, safety boots, work gloves, respiratory protection, hearing protection, and head protection. Do not wear loose clothing that can get tangled in moving parts. Failure to do so could result

- in dismemberment or death. Wear an approved respirator when removing hazardous materials or when grinding/cutting dry materials. Some dust particles such as concrete dust can contain silicate particles which can cause silicosis (a very serious lung disease). Contact NIOSH or OSHA for further details. When wet grinding/cutting, avoid contact with the concrete/asphalt slurry which can cause serious skin irritations.
- You must maintain this machine per the maintenance schedule in the
 operator manual. Remember before adjusting, servicing, or fueling this
 machine, disconnect the source of power to the machine by disconnecting the spark plug (Gas models), or by unplugging the electrical
 power cord (electric models) or air hose (Pneumatic models) AT THE
 MACHINE so you can assure yourself it remains unplugged while you
 are working on it. Do not modify this machine. Use only genuine EDCO
 parts and accessories. Repairs and service should be performed by
 approved EDCO dealers or authorized technicians.
- You should look carefully around the area before you begin work so you can identify potential hazards such as deck inserts, pipes, columns, openings, electrical cords or outlets, or any other objects protruding from the slab surface.
- This machine has no brain so you must use your own. There is no substitute for safety. The safety decals on the machine are to serve as a reminder for information you must already know before you begin using this machine. Take a moment to reread the safety decals each time you use the machine. If your machine is missing any decals, contact the factory for a replacement (EDCO 1-800-638-3326).



PARTS LIST MANUAL

MODEL TMC7

TABLE OF CONTENTS

<u>Section</u>	Page Number
Safety Messages and General Instructions How To Order Replacement Parts. Illustration 1: Main Grouping . Illustration 2: Engine Grouping . Illustration 3: Motor Grouping . Illustration 4: Flex Head Assembly. Illustration 5: Rigid Head Assembly Illustration 6: Optional Scarifier Disc Assembly	2
Illustration 7: Switch Wiring Diagram	

HOW TO ORDER REPLACEMENT PARTS

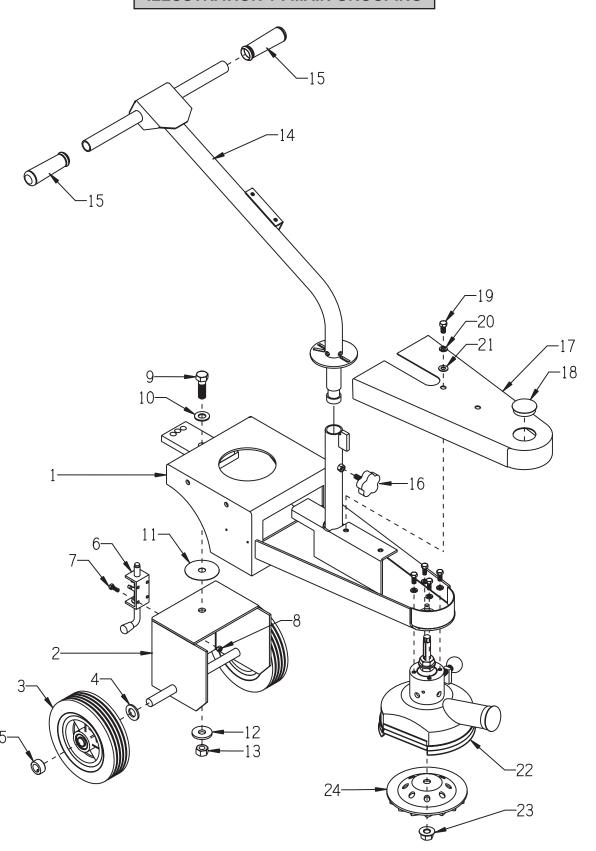
- ☐ To insure product safety and reliability, always use genuine EDCO replacement parts when making repairs to the equipment.
- □ When calling for parts, specify the MODEL and SERIAL number of the machine, which can be found on the NAME PLATE. Keep that information in the space provided. In addition to this information, give part number, description, and quantity as listed on the parts list to your parts representative.
- Please note: Due to improvements and changes in the equipment, the illustrations shown may be different than the actual machine.

FILL IN INFORMATION BELOW

Date of Purchase
Model #
Serial #
SKU #



ILLUSTRATION 1: MAIN GROUPING



Printed in USA ©2009 JWA

Page 4 Email: sales@edcoinc.com

100 Thomas Johnson Drive, Frederick, MD 21702-4600 USA Phone (301) 663-1600 • 1-800-638-3326 Fax (301) 663-1607 • 1-800-447-3326 Website: www.edcoinc.com



	PARTS LIS	STING - ILLUSTRATION 1: MAIN GROUPING	
ITEM#	PART#	DESCRIPTION	QTY.
1	72320	MAIN FRAME	1
2	72302	CHASSIS, WHEEL	1
3	79013	WHEEL, 8 X 2-1/2 X 3/4"BRG.POLY HUB	2
4	10009	WASHER, FLAT 3/4 SAE	2
5	10428	COLLAR, LOCKING 3/4"ID	2
6	72304	LATCH, SPRING 1/2" SNAP LOCK	1
7	11634	SCREW, CAP M6 X 1.0P X 20MM	4
8	28026	NUT, HEX NYLON LOCK M6 X 1MM	4
9	10350	SCREW, CAP 5/8-11 X 2	1
10	10073	WASHER, FLAT 5/8 SAE	1
11	72309	WASHER, DELRIN 3 X 5/8 X 1/32	1
12	72303	WASHER, WHEEL CHASSIS	1
		1-3/4"OD X .630"ID X 3/16"THK.	
13	11707	NUT, HEX NYLON LOCK 5/8-11	1
14	72305	HANDLE BAR	1
15	10608	GRIP, HAND 1" MODEL AT	2
16	51230	KNOB, STAR CLAMPING 3/8-16 X 1"STUD	1
17	72306	COVER, BELT	1
18	65022	PLUG, HOLE 2"	1
19	10907	SCREW, CAP 3/8-16 X 3/4	2
20	10811	WASHER, LOCK 3/8	2
21	10025	WASHER, FLAT 3/8 SAE	2
22	72313 72312	HEAD ASEMBLY W/ COVER (REFER TO ILLUS. 4 & 5 FOR BREAKDOWNS) FLEX HEAD ASSY. W/ COVER (STANDARD) RIGID HEAD ASSY. W/ COVER (OPTIONAL)	1
23	72021	NUT, FLANGE 5/8-11 (INCLUDED W/ HEAD ASSY.)	1
*24	72030 72031	7" DIAMOND CUPWHEEL CONCRETE DRY GRINDING 5/8"ARBOR W/ PIN HOLE 40-50 GRIT (STANDARD) 150 GRIT (OPTIONAL)	1
* SEE ILLUS. 6 FOR OPTIONAL SCARIFIER DISC ASSY. (RIGID HEAD ONLY)			



ILLUSTRATION 2: ENGINE GROUPING 2X SCALE -12 -22 -21

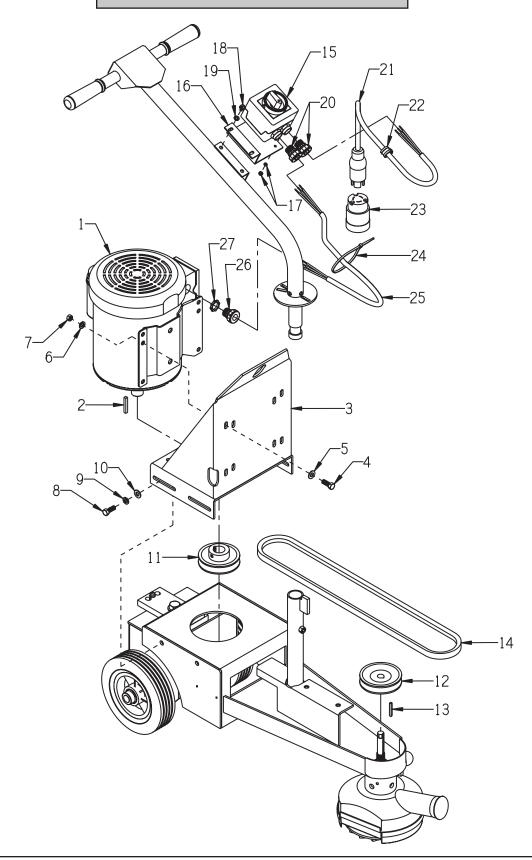




	PARTS LIST	ING - ILLUSTRATION 2: ENGINE GROUPING	
ITEM#	PART#	DESCRIPTION	QTY.
1	76020	ENGINE, HONDA GXV160UH2-N12	1
2	15180	MANUAL CHOKE KIT FOR HONDA GXV160	1
A	15182	BRKT., CHOKE CONTROL, GXV160	1
В	91301	DECAL, CHOKE 5/8 X 5/8	1
C	15184	CAP, FLAT RED .062 X .75 X 1	1
D	15181	LEVER, CHOKE CONTROL, GXV160	1
E F	10834	SCREW, CAP 1/4-20 X 1/2	1 1
G	15186 10150	WASHER, BELLEVILE .500 X.255 X.018 NUT, HEX NYLON LOCK 1/4-20	1 1
			1
3	40388	CABLE, THROTTLE, LEVER-TYPE 24"	
4	10830	SCREW, MACHINE 10-32 X 1/2 (SHOWN)	2 2
	10832	NUT, KEPS 10-32 (NOT SHOWN)	1
5	11541	BARB, PUSH-ON 3/8 HOSE X10MM X 1.25	-
6	56116	HOSE, PUSH-ON 3/8"ID X 3"L	1
7	11544	BARB, PUSH-ON 3/8 HOSE X 1/4FPT	1
8	10776	PIPE PLUG 1/4 NPT (BRASS)	1
9	86311	MOUNT, ENGINE	1
10	10048	SCREW, CAP 5/16-24 X 3/4	3
11	10801	WASHER, LOCK 5/16	4
12	10213	WASHER, FLAT 5/16 SAE	5
13	10204	SCREW, CAP 5/16-18 X 1-3/4	1
14	10054	NUT 5/16-18	3
15	10055	SCREW, CAP 3/8-16 X 1	4
16	10811	WASHER, LOCK 3/8	4
17	10025	WASHER, FLAT 3/8 SAE	4
18	77024	CLUTCH, CENTRIFUGAL 3.5 X 1GR X 7/8	1
19	10019	KEY, WOODRUFF 5/32 X 5/8 (#505)	1
20	72223	SHEAVE 4"OD X 1GR.B X 5/8"BORE	1
21	10016	KEY 3/16SQ X 1-1/2	1
22	10282	BELT B-53	1
23	15138	METER, HOUR, REDINGTON INDUCTIVE (OPTIONAL ACCESSORY)	1



ILLUSTRATION 3: MOTOR GROUPING

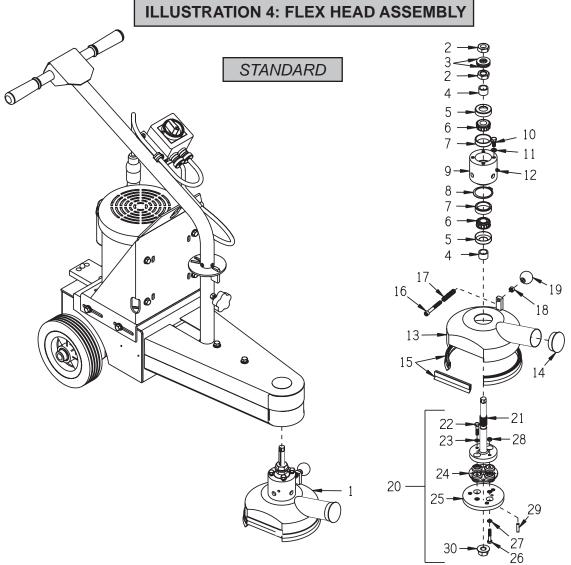




A Division of Equipment Development Company, Inc.

	PARTS LIST	TING - ILLUSTRATION 3: MOTOR GROUPING	
ITEM#	PART#	DESCRIPTION	QTY.
1	16070	MOTOR, LEESON CAT. NO.132189	1
		1.5HP-1PH-60Hz-1740RPM-115/230V	
	16524	REPLACEMENT PARTS: CAPACITOR, START, LEESON 003008.06	1
	16161	RESET BUTTON, LEESON BRJ44DB	1 1
2		KEY (INCLUDED W/ MOTOR)	
3	86404	MOUNT, MOTOR	1
4	10021	SCREW, CAP 3/8-24 X 1	4
5	10025	WASHER, FLAT 3/8 SAE	4
6	10811	WASHER, LOCK 3/8	4
7	10014	NUT 3/8-24	4
8	10055	SCREW, CAP 3/8-16 X 1	4
9	10811	WASHER, LOCK 3/8	4
10	10025	WASHER, FLAT 3/8 SAE	4
11	72113	SHEAVE 4"OD X 1GR.B X 1-1/8"BORE	1
12	72223	SHEAVE 4"OD X 1GR.B X 5/8"BORE	1
13	10016	KEY 3/16SQ X 1-1/2	1
14	10282	BELT B-53	1
15	77043	SWITCH, ROTARY CAM ON/OFF, LOVATO	1
16	77042	BRACKET, LOVATO ROTARY CAM SWITCH	1
17	11663	SCREW, MACHINE 8-32 X 1/2 (NOT SHOWN)	4
	10462	NUT, KEPS 8-32 (SHOWN)	4
18	10018	SCREW, CAP 1/4-20 X 3/4	2
19	10038	WASHER, LOCK 1/4	2
20	41130	STRAIN RELIEF 1/2NPT X .550650"	2
21	77044	PLUG W/ 12/3 WIRE HARNESS, LOCKING	1
22	11690	CLAMP, LOOM, 3/8"	1
23	40041	CONNECTOR, LOCKING 20A/125V L5-20C	1
24	10982	TIE, CABLE, BLACK NYLON 11-1/4"	1
25	77045	WIRE HARNESS 12/3 X 42"LOA	1
26	10740	CONDUIT LOCK NUT 3/4 NP (60Hz)	1
27	16176	STRAIN RELIEF 3/4NPT X .350450" (60Hz)	1





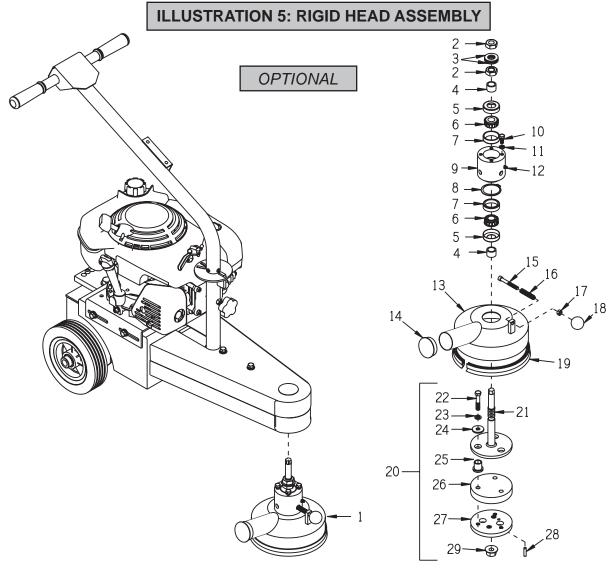
ITEM # PART #		DESCRIPTION	QTY.
IIEWI# PARI#			QII.
1	72313	HEAD ASSY. W/ COVER, FLEX (INCLUDES ITEMS 2 THRU 30)	1
2	10403	NUT, JAM 3/4-10	2
3	72215	WASHER, NORD-LOCK 3/4" (PAIR)	1
4	72209	SPACER, 1"OD X 3/4ID X 11/16L	2
5	72211	SEAL, BEARING HUB	2
6	3687	BEARING, TAPERED ROLLER 3/4"ID	2
7	3686	BEARING CUP, TAPERED ROLLER	2
8	72212	RING, EXT. RETAINING 2"	1
9	72210	HUB, BEARING	1
10	10053	SCREW, CAP 5/16-18 X 3/4	4
11	10801	WASHER, LOCK 5/16	4
12	10808	FITTING, GREASE 1/4-28 STRAIGHT	1
13	72308	COVER, FLEX HEAD	1
14	65021	CAP/PLUG 2" RED PLASTIC, FLANGED	1
15	72314	SEAL-STRIP REPLACEMENT (2 PIECES)	1

			 =-	
	ITEM #	PART#	DESCRIPTION	QTY.
1	16	11671	SCREW, SKT. HD. CAP 5/16-24 X 2-1/2	1
\downarrow	17	28124	SPRING, COMP. 7/16"OD X 2"FL	1
4	18	10424	NUT 5/16-24	1
\downarrow	19	10920	KNOB, BALL 1-3/8 W/ 5/16-24THD, BLK	1
1	20	72316	HEAD ASSEMBLY, FLEX (INCLUDES ITEMS 21 THRU 30)	1
1	21	72208	FLANGE(HUB) W/ SHAFT, FLEX	1
1	22	11656	SCREW, CAP 1/4-28 X 1-1/4, GRADE 8	2
	23	10038	WASHER, LOCK 1/4	2
	24	72025	COUPLING, MORFLEX 302	1
	25	72024	FLANGE, CUP WHEEL MOUNTING	1
1	26	11657	SCREW, CAP 1/4-28 X 1-1/2, GRADE 8	2
1	27	10038	WASHER, LOCK 1/4	2
	28	11662	NUT, HEX NYLON JAM 1/4-28	2
	29	10049	PIN, ROLL 1/4 X 1	1
	30	72021	NUT, FLANGE 5/8-11	1

Printed in USA ©2009 JWA 100 Thomas Johnson Drive, Frederick, MD 21702-4600 USA Phone (301) 663-1600 • 1-800-638-3326 Fax (301) 663-1607 • 1-800-447-3326 Website: www.edcoinc.com

Page 10 Email: sales@edcoinc.com



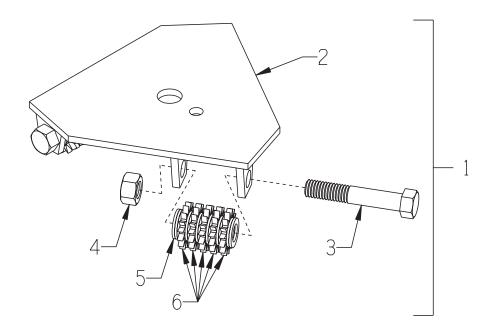


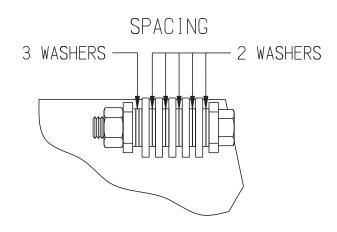
ITEM # PART #		DESCRIPTION	QTY.
1	72312	HEAD ASSY. W/ COVER, RIGID (INCLUDES ITEMS 2 THRU 29)	
2	10403	NUT, JAM 3/4-10	2
3	72215	WASHER, NORD-LOCK 3/4" (PAIR)	1
4	72209	SPACER, 1"OD X 3/4ID X 11/16L	2
5	72211	SEAL, BEARING HUB	2
6	3687	BEARING, TAPERED ROLLER 3/4"ID	2
7	3686	BEARING CUP, TAPERED ROLLER	2
8	72212	RING, EXT. RETAINING 2"	1
9	72210	HUB, BEARING	1
10	10053	SCREW, CAP 5/16-18 X 3/4	4
11	10801	WASHER, LOCK 5/16	4
12	10808	FITTING, GREASE 1/4-28 STRAIGHT	1
13	72307	COVER, RIGID HEAD	1
14	65021	CAP/PLUG 2" RED PLASTIC, FLANGED	1
15	11671	SCREW, SKT. HD. CAP 5/16-24 X 2-1/2	1

	ITEM #	# PART#	DESCRIPTION	QTY.
	16	28124	SPRING, COMP. 7/16"OD X 2"FL	1
_	17	10424	NUT 5/16-24	1
_	18	10920	KNOB, BALL 1-3/8 W/ 5/16-24THD, BLK	1
	19	72317	SEAL-STRIP REPLACEMENT 24-3/4"L	1
	20	72315	HEAD ASSEMBLY, RIGID (INCLUDES ITEMS 21 THRU 29)	1
	21	72310	FLANGE W/ SHAFT, RIGID	1
	22	10030	SCREW, CAP 3/8-24 X 2	3
	23	10811	WASHER, LOCK 3/8	3
	24	72006	WASHER, 1-1/4OD X 13/32ID X 1/8THK	3
	25	72007	MOUNT, CENTER BONDED, CB-1120-1	3
	26	72311	SPACER, RIGID HEAD	1
	27	72024	FLANGE, CUP WHEEL MOUNTING	1
	28	10049	PIN, ROLL 1/4 X 1	1
	29	72021	NUT, FLANGE 5/8-11	1
٦				



ILLUSTRATION 6: OPTIONAL SCARIFIER DISC ASSEMBLY IMPORTANT! - USE ON MODELS WITH RIGID HEAD ONLY

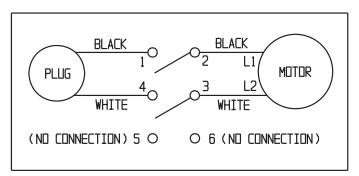


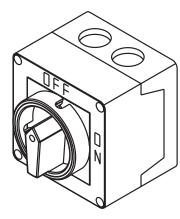


ITEM #	PART#	DESCRIPTION	QTY.
1	72040	7EDSD SCARIFIER DISC ASSY. 7" (INCLUDES ITEMS 2 THRU 6)	1
2	72041	DISC, SCARIFIER 7"	1
3	10175	SCREW, CAP 7/16-14 X 2-1/2 GRADE 8	3
4	10176	NUT, HEX NYLON LOCK 7/16-14	3
5	72045	WASHER, FLAT 7/16" 18-8SS AN960	39
6	72050	CUTTER WHEEL 1-3/16"(SOLID CARBIDE)	15

ILLUSTRATION 7: SWITCH WIRING DIAGRAM

SIMPLIFIED DIAGRAM





SWITCH - PART #77043

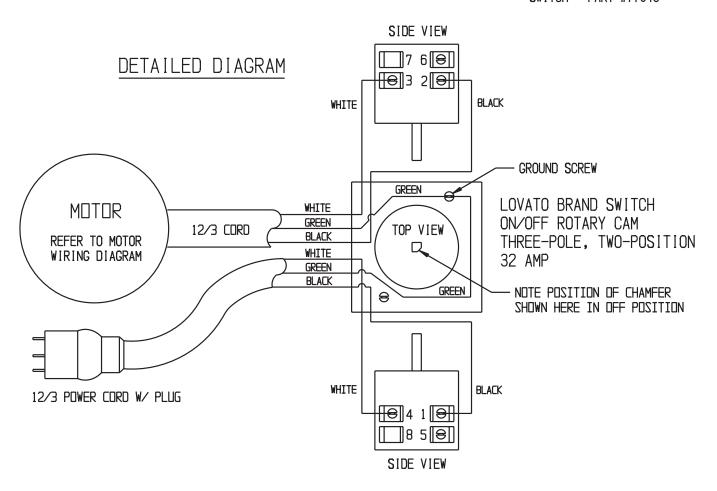
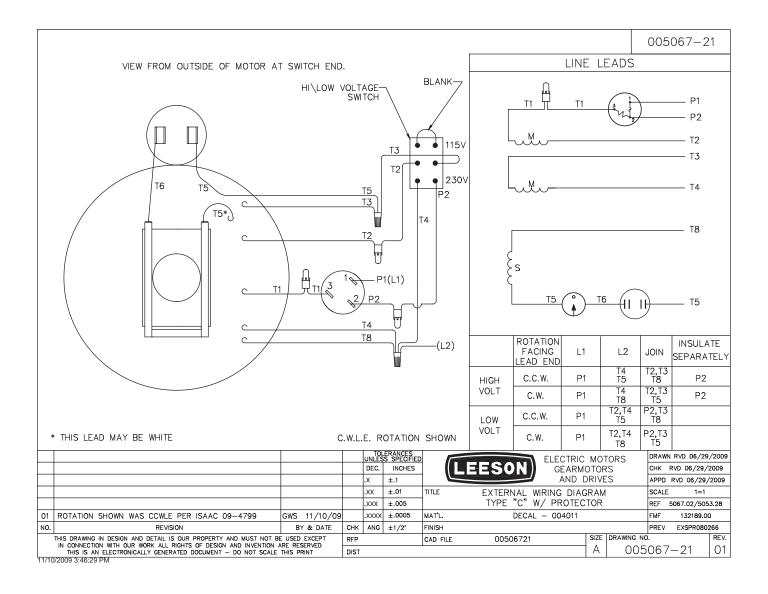




ILLUSTRATION 8: MOTOR WIRING DIAGRAM 1.5 H.P. - 1 PHASE - 60 Hz - 115/230 VOLT LEESON CAT. NO. 132189

USE CONNECTIONS FOR C.W. (CLOCK-WISE) ROTATION SHOWN BELOW HIGH VOLT = 230V, LOW VOLT = 115V L1 = BLACK, L2 = WHITE





Printed in USA ©2009 JWA Page 14



NOTES

Record here any repairs or changes made to the Equipment



LIMITED EQUIPMENT WARRANTY OF SALE - TERMS & CONDITIONS

Equipment Development Company, Inc. herein referred to as EDCO (Seller) warrants that each new unit manufactured by EDCO to be free from defects in material and workmanship in normal use and service for a period of (1) one year (except for the cutter drum assembly on all model concrete/asphalt planes, in which case the warranty period shall be 90 days) from date of shipment to the original retail or equipment rental center owner.

Accessories or equipment furnished and installed on the product by EDCO but manufactured by others, including, but not limited to engines, motors, electrical components, transmissions etc., shall carry the accessory manufacturers own warranty.

EDCO will, at its option, repair or replace, at the EDCO factory or at a point designated by EDCO, any part which shall appear to the satisfaction of EDCO inspection to have been defective in material or workmanship.

EDCO reserves the right to modify, alter and improve any part or parts without incurring any obligation to replace any part or parts previously sold without such modified, altered or improved part or parts.

This warranty is in lieu of and excludes all other warranties, expressed, implied, statutory, or otherwise created under applicable law including, but not limited to the warranty of merchantability and the warranty of fitness for a particular purpose in no event shall seller or the manufacturer of the product be liable for special, incidental, or consequential damages, including loss of profits, whether or not caused by or resulting from the negligence of seller and/or the manufacturer of the product unless specifically provided herein. In addition, this warranty shall not apply to any products or portions there of which have been subjected to abuse, misuse, improper installation, maintenance, or operation, electrical failure or abnormal conditions and to products which have been tampered with, altered, modified, repaired, reworked by anyone not approved by seller or used in any manner inconsistent with the provisions of the above or any instructions or specifications provided with or for the product

FORCE MAJEURE

Seller's obligation hereunder are subject to, and Seller shall not be held responsible for, any delay or failure to make delivery of all or any part of the Product due to labor difficulties, fires, casualties, accidents, acts of the elements, acts of God, transportation difficulties, delays by a common carrier, inability to obtain Product, materials or components or qualified labor sufficient to timely perform part of or all of the obligations contained in these terms and conditions, governmental regulations or actions, strikes, damage to or destruction in whole or part of manufacturing plant, riots, terrorist attacks or incidents, civil commotions, warlike conditions, flood, tidal waves, typhoon, hurricane, earthquake, lightning, explosion or any other causes, contingencies or circumstances within or without the United States not subject to the Seller's control which prevent or hinder the manufacture or delivery of the Products or make the fulfillment of these terms and conditions impracticable. In the event of the occurrence of any of the foregoing, at the option of Seller, Seller shall be excused from the performance under these Terms and Conditions, or the performance of the Seller shall be correspondingly extended.

This document sets forth the terms and conditions pursuant to which the purchaser ("Purchaser") will purchase and Equipment Development Co.Inc. ("Seller")will sell the products, accessories, attachments (collectively the Products") ordered by the Purchaser. These terms and conditions shall govern and apply to the sale of Seller's Products to Purchaser, regardless of any terms and conditions appearing on any purchase order or other forms submitted by Purchaser to Seller, or the inconsistency of any terms therein and herein.

1. PRICE

All prices set forth on any purchase order or other document are F.O.B. Sellers facility or distribution point, as may be determined by Seller (F.O.B.Point). All prices are exclusive of any and all taxes, including, but not limited to, excise, sales, use, property or transportation taxes related to the sale or use of the Products, now or hereafter imposed, together with all penalties and expenses. Purchaser shall be responsible for collecting and/or paying any and all such taxes, whether or not they are stated in any invoice for the Products. Unless otherwise specified herein, all prices are exclusive of inland transportation, freight, insurance and other costs and expenses relating to the shipment of the Products from the F.O.B. point to Purchaser's facility. Any prepayment by Seller of freight insurance and other costs shall be for the account of Purchaser and shall be repaid to Seller.

2. PAYMENT TERMS

Payment terms are as follows. 2% 10 days (to approved and qualified accounts). Net 30 days. This is a cash discount for invoices paid within 10 days after the invoice date, regardless of date of receipt of shipment. This is not a trade discount and will not be granted to accounts that do not adhere to stated terms.

*All past due accounts are subject to a late payment fee of 1.5% per month or a maximum allowed by law if different, along with the expenses incidental to collection including reasonable attorney's fees and costs.

*Seller reserves the right to hold shipments against past due accounts.

*Seller reserves the right to alter payment terms.

3. FREIGHT TERMS

All shipments will be made F.O.B. shipping point as designated in these Terms and Conditions, and title shall pass at the F.O.B. point. Delivery to the initial common carrier shall constitute delivery to the Purchaser. Any claims for loss or damage during shipment are to be filed with carrier by the Purchaser. Seller will not assume responsibility for the performance of the carrier.

Back orders will be shipped in the most practical fashion with charges consistent with our freight policy established with the original order. UPS, FED EX, MAIL or shipments by other couriers are subject to the same terms and conditions as outlined in paragraph #3"Freight Terms".

4. DELIVERY, DAMAGES, SHORTAGES

Seller shall use reasonable efforts to attempt to cause the Products to be delivered as provided for in these Terms & Conditions. Delivery to the initial common carrier shall constitute the delivery to the Purchaser. Sellers responsibility, in so far as transportation risks are concerned ceases upon the delivery of the Products in good condition to such carrier at the F.O.B. point and all the Products shall be shipped at the Purchaser's risk. Seller shall not be responsible or liable for any loss of income and/or profits, or incidental, special, consequential damages resulting from Seller's delayed performance in shipment and delivery.

5. RETURN OF DEFECTIVE PRODUCTS

Defective or failed material shall be held at the Purchaser's premises until authorization has been granted by Seller to return or dispose of Products. Products that are to be returned for final inspection must be returned Freight Prepaid in the most economical way. Credit will be issued for material found to be defective upon Seller's inspection based on prices at time of purchase.

6. PRODUCTS ORDERED IN ERROR

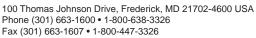
Products may be returned, provided that claim is made and Seller is notified within 7 days of receipt of Products, and the Products are in original buyer's possession not more than 30 days prior to return, subject to Seller's approval. If Products are accepted for return, they must be Freight Prepaid and buyer will be charged a minimum of 15% restocking charge, plus a charge back for outbound freight charges if the original order was shipped prepaid. Returns are not accepted for any Products that are specifically manufactured to meet the buyer's requirement of either specifications or quantity.

AGREEMENTS

These Terms and Conditions constitute the entire agreement between Seller and Purchaser as it relates to terms and conditions of sale, and supersedes any and all prior oral or written agreements, correspondence, quotations or understandings heretofore in force between the parties relating to the subject matter hereof. There are no agreements between Seller and Purchaser with respect to the Product herein except those specifically set forth in and made part of these terms and conditions. Any additional terms, conditions and/or prices are rejected by Seller.

These terms and conditions may be modified, cancelled or rescinded only by a written agreement of both parties executed by their duly authorized agents.

USE ONLY GENUINE EDCO PARTS & ACCESSORIES For your own safety, the safety of others and the life of your machine. Equipment Development Company, Inc.



Website: www.edcoinc.com Email: sales@edcoinc.com



