STARTING SERIAL # 061210173

# 14" MASONRY SAW

**PARTS LIST MANUAL** 



\* SHOWN WITH OPTIONAL FOLDING STAND

BB14E PORTABLE MASONRY SAW							
SKU#	MODEL	POWER OPTION					
22300	BB14E-1.5B	BALDOR 1.5 HP, 1 PHASE, 60 HZ, 115/230 VOLT, 14/7 FULL LOAD AMPS					



READ AND UNDERSTAND THE OPERATORS INSTRUCTION MANUAL THOROUGHLY BEFORE ATTEMPTING TO OPERATE THIS EQUIPMENT. Death or serious injury could occur if this machine is used improperly.



# SAFETY MESSAGES



The safety instructions are proceeded by a graphic alert message of DANGER, WARNING, or CAUTION.



Indicates an imminent hazard which, if not avoided, will result in death or serious injury.



Indicates an imminent hazard which, if not avoided, can result in death or serious injury.



Indicates hazards which, if not avoided, could result in serious injury and or damage to the equipment.

# GASOLINE '

## **Powered Equipment**







 Do not operate gasoline powered equipment without adequate ventilation. Carbon monoxide is an invisible, odorless gas that can kill.

# ELECTRICAL — Powered Equipment





<u>ELECTRICAL HAZARD</u> - Be sure equipment is properly grounded.
 Failure to comply could kill or result in serious injury.



The engine exhaust from this product contains chemicals known to the State of California to cause cancer, birth defects or other reproductive harm.

# **GENERAL INSTRUCTIONS-**





- You must read and understand the operators instruction manual and all other manuals associated with this machine. For your safety and the safety of others around you, it is extremely important to fully understand how to operate this machine in the way it was intended. Different model machines or older/newer versions of the same model may have different parts and controls that you need to understand. If instructions are not readable or available DO NOT USE this machine and contact the factory for a replacement Manual.
- You must be able to physically handle the bulk weight and power of this machine. If not properly controlled this machine can cause death or serious injury.
- Do not operate this machine in an impaired mental state. You must be able to exercise good judgement and reactions to maintain a safe working environment.
- This is a "one person" machine which means only one operator can
  be operating the machine at any one time. For the safety of others,
  maintain a safe operating distance to other personnel. Your work
  area should be defined and appropriately marked so bystanders and
  coworkers do not stand or walk near this machine and end up seriously
  injured by flying debris or exposing them to harmful noise or dust.
- This equipment is for Commercial use. Although this is a "one person" machine your work team should understand how to shut this machine off and guickly get medical help if an accident strikes the operator.
- Keep all guards in place during operation. The guards are to provide protection from inadvertent contact with dangerous moving parts, pinch points, or hot surfaces.
- Wear appropriate Personal Protective Equipment (PPE) including safety glasses, safety boots, work gloves, respiratory protection, hearing protection, and head protection. Do not wear loose clothing that can get tangled in moving parts. Failure to do so could result

- in dismemberment or death. Wear an approved respirator when removing hazardous materials or when grinding/cutting dry materials. Some dust particles such as concrete dust can contain silicate particles which can cause silicosis (a very serious lung disease). Contact NIOSH or OSHA for further details. When wet grinding/cutting, avoid contact with the concrete/asphalt slurry which can cause serious skin irritations.
- You must maintain this machine per the maintenance schedule in the
  operator manual. Remember before adjusting, servicing, or fueling this
  machine, disconnect the source of power to the machine by disconnecting the spark plug (Gas models), or by unplugging the electrical
  power cord (electric models) or air hose (Pneumatic models) AT THE
  MACHINE so you can assure yourself it remains unplugged while you
  are working on it. Do not modify this machine. Use only genuine EDCO
  parts and accessories. Repairs and service should be performed by
  approved EDCO dealers or authorized technicians.
- You should look carefully around the area before you begin work so you can identify potential hazards such as deck inserts, pipes, columns, openings, electrical cords or outlets, or any other objects protruding from the slab surface.
- This machine has no brain so you must use your own. There is no substitute for safety. The safety decals on the machine are to serve as a reminder for information you must already know before you begin using this machine. Take a moment to reread the safety decals each time you use the machine. If your machine is missing any decals, contact the factory for a replacement (EDCO 1-800-638-3326).



# PARTS LIST MANUAL MODEL BB14E

<u>Section</u>	Page Number
Safety Messages / General Instructions	2
How To Order Replacement Parts	
Illustration 1: Main Grouping	
Illustration 2: Arbor Assembly	6
Illustration 3: Rolling Table Assembly	6
Illustration 4 : Blade Guard Grouping	
Illustration 5 : Motor Grouping	
Illustration 6 : Optional Stand & Foot Pedal Assembl	
Illustration 7 : Optional Dust Control Vacuum Hood S	System
Wiring Diagram	
Limited Equipment Warranty of Sale	Back Page
	Ç

### HOW TO ORDER REPLACEMENT PARTS

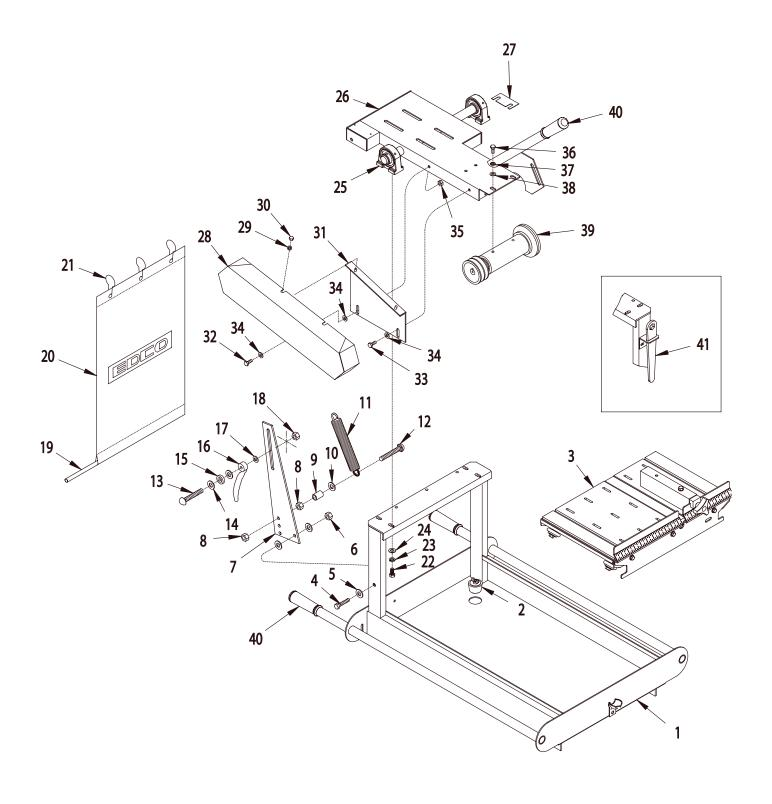
- To insure product safety and reliability, always use genuine EDCO replacement parts when making repairs to the equipment.
- When calling for parts, specify the MODEL and SERIAL number of the machine, which can be found on the NAME PLATE. Keep that information in the space provided. In addition to this information, give part number, description, and quantity as listed on the parts list to your parts representative.
- Please note: Due to improvements and changes in the equipment, the illustrations shown may be different than the actual machine.

### FILL IN INFORMATION BELOW

Pate of Purchase
lodel #
loudi #
erial #
KU#



# **ILLUSTRATION 1: MAIN GROUPING**





Website: www.edcoinc.com • Email: sales@edcoinc.com

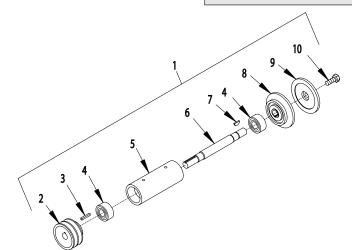
Page 4



	PAF	RTS LISTING - ILLUSTRATION 1 : MAIN GROUPING	
ITEM#	PART#	DESCRIPTION	QTY.
1	40081	PAN WELDMENT	1
2	40378	STOPPER ASSEMBLY 1-1/2"	1
3	40675A	TABLE COMPLETE, ROLLING (REFER TO ILLUS. 3)	1
4	10029	SCREW, CAP 3/8-24 X 1-3/4	1
5	10025	WASHER, FLAT 3/8 SAE	3
6	10004	NUT, LOCK 3/8-24	1
7	40084	PLATE, PIVOT LOCK/LIMIT	1
8	10404	NUT 3/8-16	2
9	10011	SPACER, STEEL 5/8OD X 3/8ID X 3/8THK	1
10	10025	WASHER, FLAT 3/8 SAE	1
11	40032E	SPRING, EXT. 1.125"OD X 7-3/4"L	1
12	10804	BOLT, CARRIAGE 3/8-16 X 1-1/2 F.T.	1
13	10335	BOLT, CARRIAGE 3/8-16 X 2-1/2 F.T.	1
14	10312	WASHER, FLAT 1/2 SAE	2
15	79035	BUSHING, RUBBER 1-1/16"OD X 5/8"ID	1
16	40044	NUT, TAIL HANDLE 3/8-16	1
17	10025	WASHER, FLAT 3/8 SAE	1
18	10404	NUT 3/8-16	1
19	40377	CURTAIN ROD 1/2"DIA. X 13"L	1
20	40375	CURTAIN 15" X 28" W/ LOGO	1
21	40376	HOOK, CURTAIN	3
22	10907	SCREW, CAP 3/8-16 X 3/4	4
23	10811	WASHER, LOCK 3/8	4
24	10025	WASHER, FLAT 3/8 SAE	4
25	50222	BEARING, BALL 1" TPB	2
26	40082	DECK, ARBOR/MOTOR	1
27	40086	SHIM, SWING AXLE BEARING	AS REQ'D.
28	40008	COVER, BELT	1
29	10602	WASHER, FLAT 1/4 SAE	2
30	10861	NUT, KEPS 1/4-20	2
31	40009	BRACKET, BELT COVER	1
32	10806	SCREW, CAP 5/16-18 X 1	1
33	10053	SCREW, CAP 5/16-18 X 3/4	1
34	10213	WASHER, FLAT 5/16 SAE	3
35	10807	NUT, LOCK 5/16-18	2
36	10048	SCREW, CAP 5/16-24 X 3/4	4
37	10801	WASHER, LOCK 5/16	4
38	10213	WASHER, FLAT 5/16 SAE	4
39	40056	ARBOR ASSY. W/ SHEAVE (REFER TO ILLUS. 2)	1
40	10608	GRIP, HAND 1" MODEL AT	3
41	53021	WRENCH, ARBOR, 3/4" BOX END	1

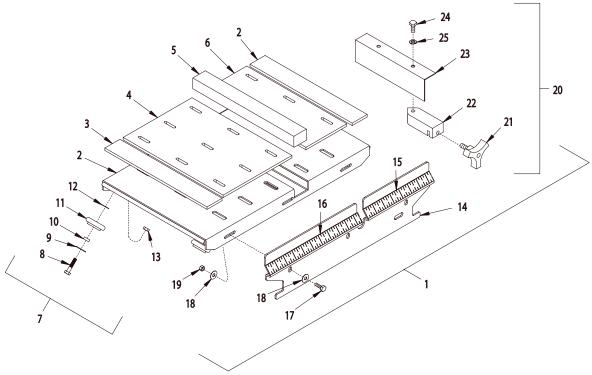


# **ILLUSTRATION 2 : ARBOR ASSEMBLY**



ITEM#	PART#	DESCRIPTION	QTY.
1	40056	ARBOR ASSEMBLY w/ SHEAVE	1
		(INCLUDES ITEMS 2-10)	
2	40005	SHEAVE 3" ODx2 GR.Ax3/4" BORE	1
3	10060	KEY 3/16 SQ.x1-1/4	1
4	40018	BEARING, RADIAL BALL 20x47x20.6r	mm 2
5	40020	ARBOR HOUSING	1
6	40021	ARBOR SHAFT 8-7/8"L	1
7	40036	KEY, WOODRUFF 1/8x3/8 (#403)	1
8	40022	ARBOR BACKING PLATE 4"	1
9	40023	ARBOR BLADE CAP 4"	1
10	10321	SCREW, CAP 1/2-20x1-1/4	1

# **ILLUSTRATION 3: ROLLING TABLE ASSEMBLY**



ITEM#	PART#	DESCRIPTION	QTY.	ITEM#	PART#	DESCRIPTION	QTY.
1	40675A	TABLE COMPLETE, ROLLING (ITEMS 2-20)	1	14	40603	TABLE FRONT PANEL, ROLL	1
2	40679	RUBBER PAD 11-5/8 X 1-3/4 X 1/4	2	15	40424	RULE, ADHESIVE BACKED 1-7, L-R	1
3	40675	TABLE, ROLLING	1	16	40423	RULE, ADHESIVE BACKED 1-13, R-L	1
4	40676	RUBBER PAD 11-5/8 X 8	1	17	10018	SCREW, CAP 1/4-20X3/4	3
5	40678	WOODEN CUT BLOCK	1	18	10602	WASHER, FLAT 1/4	6
6	40677	RUBBER PAD 11-5/8 X 4-3/4	1	19	10861	NUT, KEPS 1/4-20	3
7	40605K	WHEEL KIT, ROLL TABLE	4	20	40604	CUT GUIDE ASSEMBLY COMPLETE	
		(INCLUDES ITEMS 8 THRU 13)				(INCLUDES ITEMS 21-25)	1
8	10606	SCREW, CAP 5/16-18 X 1-1/4	4	21	40425	KNOB, 3 PRONG W/ 3/8-16X5/8 STUD	1
9	40667	WASHER, FLAT .328ID X .875OD X .060	4	22	42015	BLOCK, CUT GUIDE, MASONRY SAW	1
10	40668	SPACER, STEEL 5/8OD X .328ID X .180	4	23	40604	BRACKET, CUT GUIDE	1
11	40605A	WHEEL W/ BEARING, ROLL TABLE	4	24	10053	SCREW, CAP 5/16-18X3/4	1
12	10213	WASHER, FLAT 5/16	4	25	10801	WASHER, LOCK 5/16	1
13	10807	NUT, LOCK 5/16-18	4				

Printed in USA ©2006

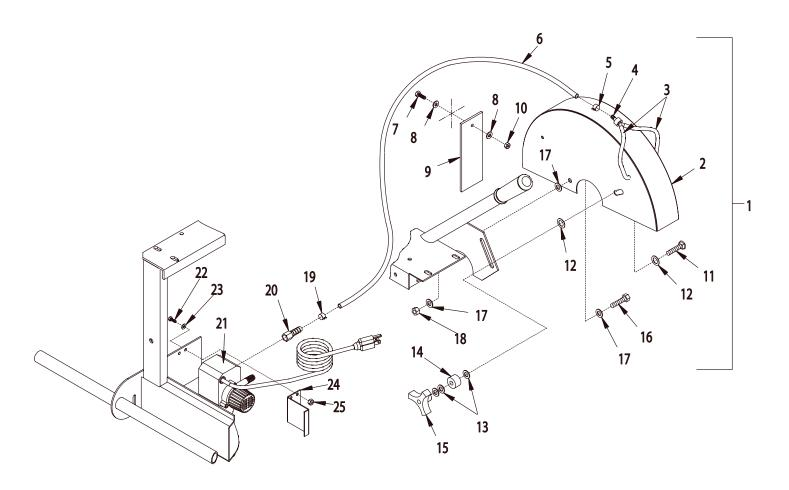
Page 6

100 Thomas Johnson Drive, Frederick, MD 21702-4600 USA Phone (301) 663-1600 • 1-800-638-3326 Fax (301) 663-1607 • 1-800-447-3326

Website: www.edcoinc.com • Email: sales@edcoinc.com



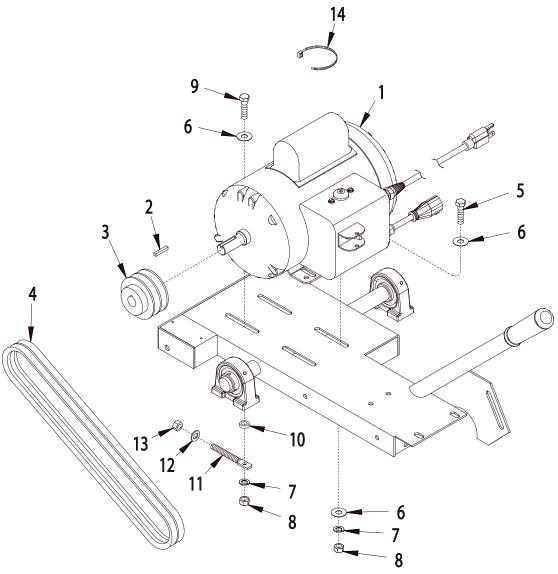
# **ILLUSTRATION 4: BLADE GUARD GROUPING**



ITEM#	PART#	DESCRIPTION	QTY.	ITEM#	PART#	DESCRIPTION	QTY.
1	40083A	GUARD COMPLETE, BLADE 14"	1	13	10025	WASHER, FLAT 3/8 SAE	3
		(INCLUDES ITEMS 2 THRU 10)		14	10034	BUSHING, RUBBER 1"OD X 3/8ID X 5/8T	1
2	40083	GUARD, BLADE 14"	1	15	80011	KNOB, 3-PRONG W/ 3/8-16 THD.	1
3	40654	HOSE 1/4"ID X 6"L	2	16	10021	SCREW, CAP 3/8-24 X 1	1
4	99323	BARBED FITTING, "Y" 1/4"HOSE	1	17	10025	WASHER, FLAT 3/8 SAE	3
5	10763	CLAMP, HOSE SPRING-TYPE 7/16" RED	1	18	10004	NUT, LOCK 3/8-24	1
6	40087	HOSE 1/4"ID X 48"L	1	19	10763	CLAMP, HOSE SPRING-TYPE 7/16" RED	1
7	10018	SCREW, CAP 1/4-20 X 3/4	1	20	40415	BARB, 1/4HOSE X 1/4FPT	1
8	10602	WASHER, FLAT 1/4 SAE	2	21	40017	PUMP, WATER, 115VAC, SUBMERSIBLE	1
9	40012	FLAP, SPLASH 2-1/2 X 7	1	22	10834	SCREW, CAP 1/4-20 X 1/2	2
10	10015	NUT, LOCK 1/4-20	1	23	10602	WASHER, FLAT 1/4 SAE	2
11	10804	BOLT, CARRIAGE 3/8-16 X 1-1/2 F.T.	1	24	40085	RETAINER, WATER PUMP	1
12	10040	WASHER, GARRET 17/32 X 1 X .054	2	25	10861	NUT, KEPS 1/4-20	2



# **ILLUSTRATION 5: MOTOR GROUPING**



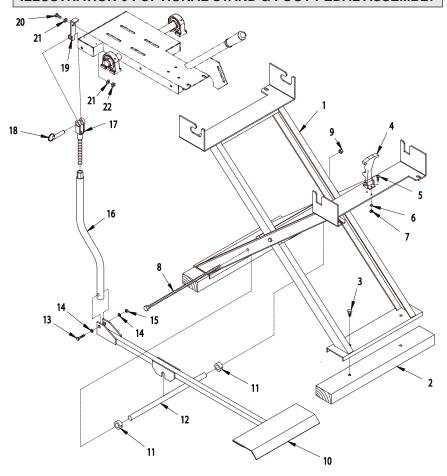
		U	
ITEM#	PART#	DESCRIPTION	QTY.
1	16061	MOTOR, BALDOR 1.5HP-1P 60HZ 3450RPM	1
		REPLACEMENT PARTS:	
	16164	CAPACITOR, RUN, BALDOR OC3040F09SP	
	16163	RESET BUTTON, BALDOR TPCRT40CA	
	40051	CAPACITOR, START, BALDOR EC1645A06SP	
	16510	SWITCH, TOGGLE DPST 20A SPAD	
2	10060	KEY 3/16 SQ X 1-1/4	1
3	40005	SHEAVE 3"OD X 2 GR.A X 3/4"BORE	1
4	50018	BELT AX-38	2
5	10806	SCREW, CAP 5/16-18 X 1	3
6	10213	WASHER, FLAT 5/16 SAE	7
7	10801	WASHER, LOCK 5/16	4
8	10054	NUT 5/16-18	4
9	10606	SCREW, CAP 5/16-18 X 1-1/4	1
10	10113	SPACER, STEEL 9/16OD X 3/8ID X 7/32	1
11	10845	BOLT, SPADE 3/8-16 X 4-1/8	1
12	10025	WASHER, FLAT 3/8 SAE	1
13	10404	NUT 3/8-16	1
14	10982	TIE, CABLE, BLACK NYLON 11-1/4"	2

Printed in USA ©2006 100 Thomas Johnson Drive, Frederick, MD 21702-4600 USA Phone (301) 663-1600 • 1-800-638-3326 Fax (301) 663-1607 • 1-800-447-3326

Website: www.edcoinc.com • Email: sales@edcoinc.com



# ILLUSTRATION 6: OPTIONAL STAND & FOOT PEDAL ASSEMBLY

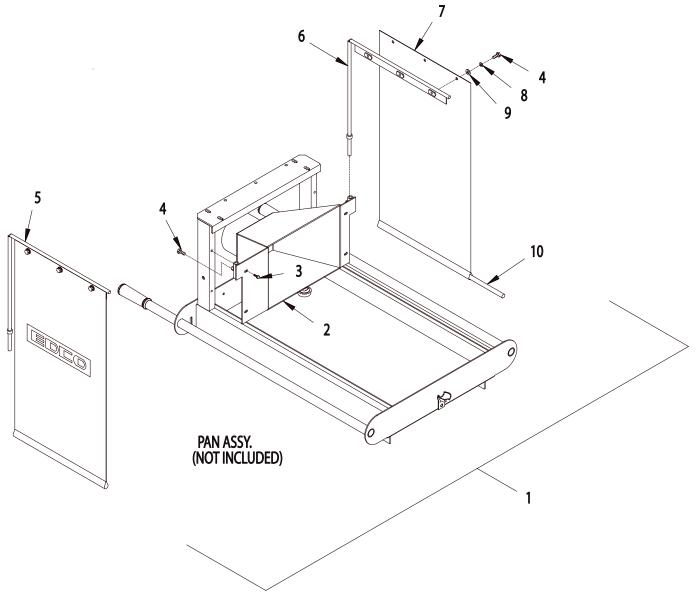


FOLDING STAND - PART #40631 (INCLUDES ITEMS 1-7) FOOT PEDAL KIT - PART #40632 (INCLUDES ITEMS 8-22)

		,	
ITEM#	PART#	DESCRIPTION	QTY.
1	40631W	STAND ONLY	1
2	21801	SKID BOARD 2x4x24"L	2
3	10367	BOLT, LAG 3/8x1	4
4	52002	LATCH, FLEXIBLE DRAW w/ T-HANDLE	1
5	10830	SCREW, MACHINE 10-32x1/2	2
6	10831	WASHER, LOCK, INT. TOOTH #10	2
7	10832	NUT 10-32	2
8	40383	BOLT, ALLTHREAD ROD 1/2-13x17-1/2	1
9	10407	NUT, LOCK 1/2-13	1
10	40633	FOOT PEDAL	1
11	10428	COLLAR, LOCKING 3/4" I.D.	2
12	40634	FOOT PEDAL PIVOT TUBE	1
13	10029	SCREW, CAP 3/8-24x1-3/4	1
14	10025	WASHER, FLAT 3/8	2
15	10004	NUT, LOCK 3/8-24	1
16	40635	FOOT PEDAL LINKAGE	1
17	41019	LINKAGE, CLEVIS	1
18	10125	PIN, DETENT RING 1/2x1-1/2	1
19	40688	MOUNT, FOOT PEDAL LINKAGE	1
20	10806	SCREW, CAP 5/16-18 X 1	1
21	10213	WASHER, FLAT 5/16 SAE	2
22	10807	NUT, LOCK 5/16-18	1



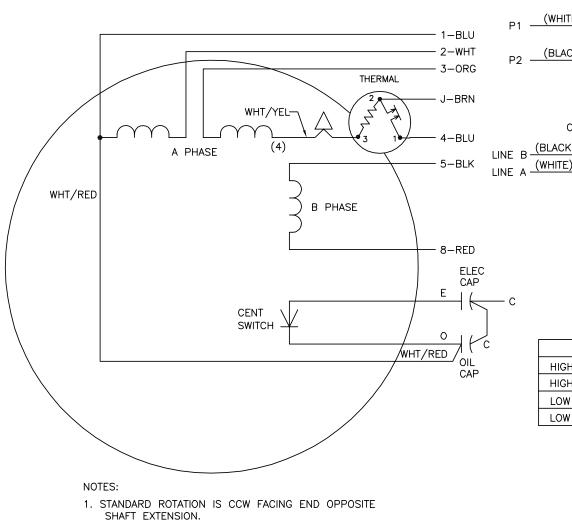
# ILLUSTRATION 7: OPTIONAL DUST CONTROL VACUUM HOOD SYSTEM



ITEM#	PART#	DESCRIPTION	QTY.
1	40075	VACUUM HOOD SYSTEM COMPLETE	
		(INCLUDES ITEMS 2-10)	
2	40076	VACUUM HOOD	1
3	10846	SCREW, CAP STSHW 1/4-20x1/2	4
4	10018	SCREW, CAP 1/4-20x3/4	8
5	40078	CURTAIN ROD, VAC SYSTEM, L.H.	1
6	40077	CURTAIN ROD, VAC SYSTEM, R.H	1
7	40375	CURTAIN 15"x28" w/ LOGO	2
8	10038	WASHER, LOCK 1/4	6
9	10602	WASHER, FLAT 1/4	6
10	40377	CURTAIN ROD 1/2"DIA. X 13"L	2

Printed in USA ©2006

Website: www.edcoinc.com • Email: sales@edcoinc.com



LINE A LINE B JOIN JOIN JOIN HIGH STD 1,P1 2,3,5,P2 C,8 HIGH OPP 4 1,P1 2,3,8,P2 C,5 LOW STD 1,3,P1 4 2,5,J,P2 C,8 LOW OPP 1,3,P1 4 2,8,J,P2 C,5

3 COND

CORD

CD1023

115V LINE PLUG

230V LINE PLUG

**BLACK** 

**GREEN** 

WHITE

**GREEN** 

WHITE

BLACK

## INTERNAL CONNECTION FOR TWO TERMINAL THERMAL

RECEPTACLE

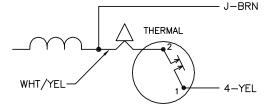
ON/OFF SWITCH

**BLACK** 

WHITE

(WHITE)

(BLACK)



REV.	DESC	: AD	D OP	TIONAL	LEAD C	OLORS							
DEV.		)			55,4655	40.04	-10	00 /07	/0.0.04	1	0.40000		

2. MULTIPLE CAPACITORS ARE CONNECTED IN PARALLEL

3. LEAD COLORS ARE OPTIONAL. LEADS MUST ALWAYS BE

UNLESS OTHERWISE SPECIFIED.

NUMBERED AS SHOWN.

REV. LTR: B | BY: JLP |REVISED: 10:01:18 08/27/2001 | TDR: 248206 FILE: AAA00018033 REF: CD1023 CD1053 MTL: -

# BALDOR ELECTRIC Co.

TYPE LC, DV, REV, THERMAL, 8 LD, LINE SW, CORD, PLUG, 115V RECEPT

CD1023

### LIMITED EQUIPMENT WARRANTY OF SALE - TERMS & CONDITIONS

Equipment Development Company, Inc. herein referred to as EDCO (Seller) warrants that each new unit manufactured by EDCO to be free from defects in material and workmanship in normal use and service for a period of (1) one year (except for the cutter drum assembly on all model concrete/asphalt planes, in which case the warranty period shall be 90 days) from date of shipment to the original retail or equipment rental center owner.

Accessories or equipment furnished and installed on the product by EDCO but manufactured by others, including, but not limited to engines, motors, electrical components, transmissions etc., shall carry the accessory manufacturers own warranty.

EDCO will, at its option, repair or replace, at the EDCO factory or at a point designated by EDCO, any part which shall appear to the satisfaction of EDCO inspection to have been defective in material or workmanship.

EDCO reserves the right to modify, alter and improve any part or parts without incurring any obligation to replace any part or parts previously sold without such modified, altered or improved part or parts.

This warranty is in lieu of and excludes all other warranties, expressed, implied, statutory, or otherwise created under applicable law including, but not limited to the warranty of merchantability and the warranty of fitness for a particular purpose in no event shall seller or the manufacturer of the product be liable for special, incidental, or consequential damages, including loss of profits, whether or not caused by or resulting from the negligence of seller and/or the manufacturer of the product unless specifically provided herein. In addition, this warranty shall not apply to any products or portions there of which have been subjected to abuse, misuse, improper installation, maintenance, or operation, electrical failure or abnormal conditions and to products which have been tampered with, altered, modified, repaired, reworked by anyone not approved by seller or used in any manner inconsistent with the provisions of the above or any instructions or specifications provided with or for the product

## **FORCE MAJEURE**

Seller's obligation hereunder are subject to, and Seller shall not be held responsible for, any delay or failure to make delivery of all or any part of the Product due to labor difficulties, fires, casualties, accidents, acts of the elements, acts of God, transportation difficulties, delays by a common carrier, inability to obtain Product, materials or components or qualified labor sufficient to timely perform part of or all of the obligations contained in these terms and conditions, governmental regulations or actions, strikes, damage to or destruction in whole or part of manufacturing plant, riots, terrorist attacks or incidents, civil commotions, warlike conditions, flood, tidal waves, typhoon, hurricane, earthquake, lightning, explosion or any other causes, contingencies or circumstances within or without the United States not subject to the Seller's control which prevent or hinder the manufacture or delivery of the Products or make the fulfillment of these terms and conditions impracticable. In the event of the occurrence of any of the foregoing, at the option of Seller, Seller shall be excused from the performance under these Terms and Conditions, or the performance of the Seller shall be correspondingly extended.

This document sets forth the terms and conditions pursuant to which the purchaser ("Purchaser") will purchase and Equipment Development Co.Inc. ("Seller")will sell the products, accessories, attachments (collectively the Products") ordered by the Purchaser. These terms and conditions shall govern and apply to the sale of Seller's Products to Purchaser, regardless of any terms and conditions appearing on any purchase order or other forms submitted by Purchaser to Seller, or the inconsistency of any terms therein and herein.

#### 1. PRICE

All prices set forth on any purchase order or other document are F.O.B. Sellers facility or distribution point, as may be determined by Seller (F.O.B.Point). All prices are exclusive of any and all taxes, including, but not limited to, excise, sales, use, property or transportation taxes related to the sale or use of the Products, now or hereafter imposed, together with all penalties and expenses. Purchaser shall be responsible for collecting and/or paying any and all such taxes, whether or not they are stated in any invoice for the Products. Unless otherwise specified herein, all prices are exclusive of inland transportation, freight, insurance and other costs and expenses relating to the shipment of the Products from the F.O.B. point to Purchaser's facility. Any prepayment by Seller of freight insurance and other costs shall be for the account of Purchaser and shall be repaid to Seller.

#### 2. PAYMENT TERMS

Payment terms are as follows. 2% 10 days (to approved and qualified accounts). Net 30 days. This is a cash discount for invoices paid within 10 days after the invoice date, regardless of date of receipt of shipment. This is not a trade discount and will not be granted to accounts that do not adhere to stated terms.

\*All past due accounts are subject to a late payment fee of 1.5% per month or a maximum allowed by law if different, along with the expenses incidental to collection including reasonable attorney's fees and costs.

\*Seller reserves the right to hold shipments against past due accounts.

\*Seller reserves the right to alter payment terms.

#### 3. FREIGHT TERMS

All shipments will be made F.O.B. shipping point as designated in these Terms and Conditions, and title shall pass at the F.O.B. point. Delivery to the initial common carrier shall constitute delivery to the Purchaser. Any claims for loss or damage during shipment are to be filed with carrier by the Purchaser. Seller will not assume responsibility for the performance of the carrier.

Back orders will be shipped in the most practical fashion with charges consistent with our freight policy established with the original order. UPS, FED EX, MAIL or shipments by other couriers are subject to the same terms and conditions as outlined in paragraph #3"Freight Terms"

#### 4. DELIVERY, DAMAGES, SHORTAGES

Seller shall use reasonable efforts to attempt to cause the Products to be delivered as provided for in these Terms & Conditions. Delivery to the initial common carrier shall constitute the delivery to the Purchaser. Sellers responsibility, in so far as transportation risks are concerned ceases upon the delivery of the Products in good condition to such carrier at the F.O.B. point and all the Products shall be shipped at the Purchaser's risk. Seller shall not be responsible or liable for any loss of income and/or profits, or incidental, special, consequential damages resulting from Seller's delayed performance in shipment and delivery.

#### 5. RETURN OF DEFECTIVE PRODUCTS

Defective or failed material shall be held at the Purchaser's premises until authorization has been granted by Seller to return or dispose of Products. Products that are to be returned for final inspection must be returned Freight Prepaid in the most economical way. Credit will be issued for material found to be defective upon Seller's inspection based on prices at time of purchase.

# 6. PRODUCTS ORDERED IN ERROR

Products may be returned, provided that claim is made and Seller is notified within 7 days of receipt of Products, and the Products are in original buyer's possession not more than 30 days prior to return, subject to Seller's approval. If Products are accepted for return, they must be Freight Prepaid and buyer will be charged a minimum of 15% restocking charge, plus a charge back for outbound freight charges if the original order was shipped prepaid. Returns are not accepted for any Products that are specifically manufactured to meet the buyer's requirement of either specifications or quantity.

#### **AGREEMENTS**

These Terms and Conditions constitute the entire agreement between Seller and Purchaser as it relates to terms and conditions of sale, and supersedes any and all prior oral or written agreements, correspondence, quotations or understandings heretofore in force between the parties relating to the subject matter hereof. There are no agreements between Seller and Purchaser with respect to the Product herein except those specifically set forth in and made part of these terms and conditions. Any additional terms, conditions and/or prices are rejected by Seller.

These terms and conditions may be modified, cancelled or rescinded only by a written agreement of both parties executed by their duly authorized agents.

USE ONLY GENUINE EDCO PARTS & ACCESSORIES For your own safety, the safety of others and the life of your machine.

Equipment Development Company, Inc.

